


Let's Play Doctor

Practical OS X Malware Detection & Analysis




[WHOIS]




security for the 21st century

"leverages the best combination of humans and technology to discover security vulnerabilities in our customers' web apps, mobile apps, IoT devices and infrastructure endpoints"



@patrickwardle




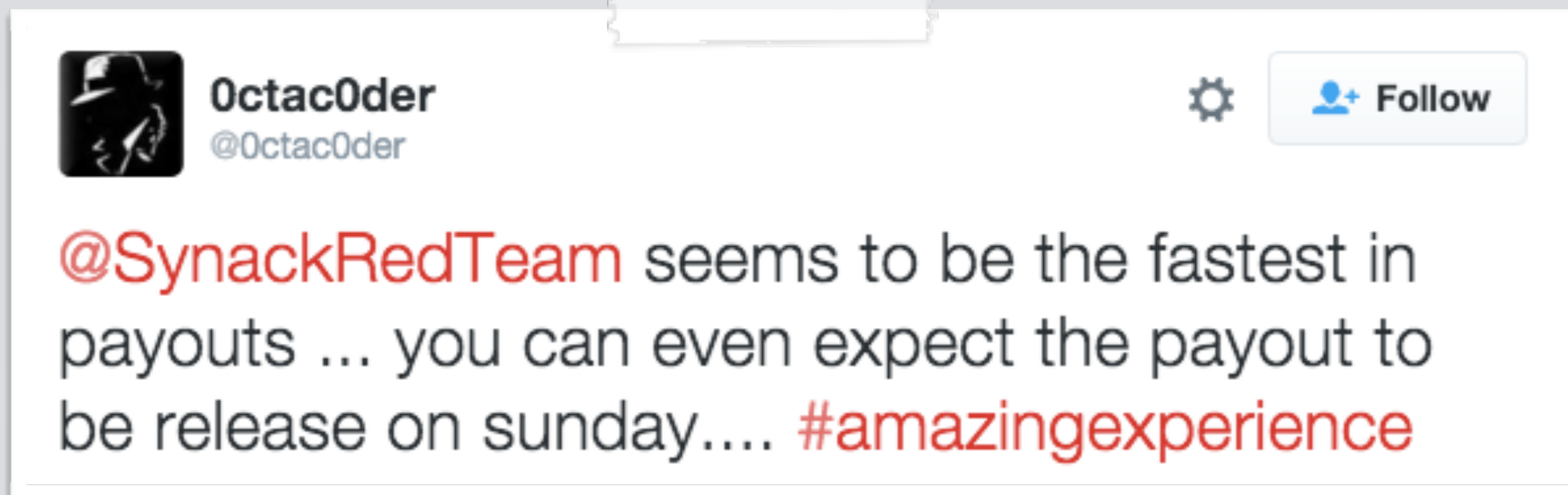
career
hobby



Objective-See

So WHY SYNACK?

...really, a no brainer ;)



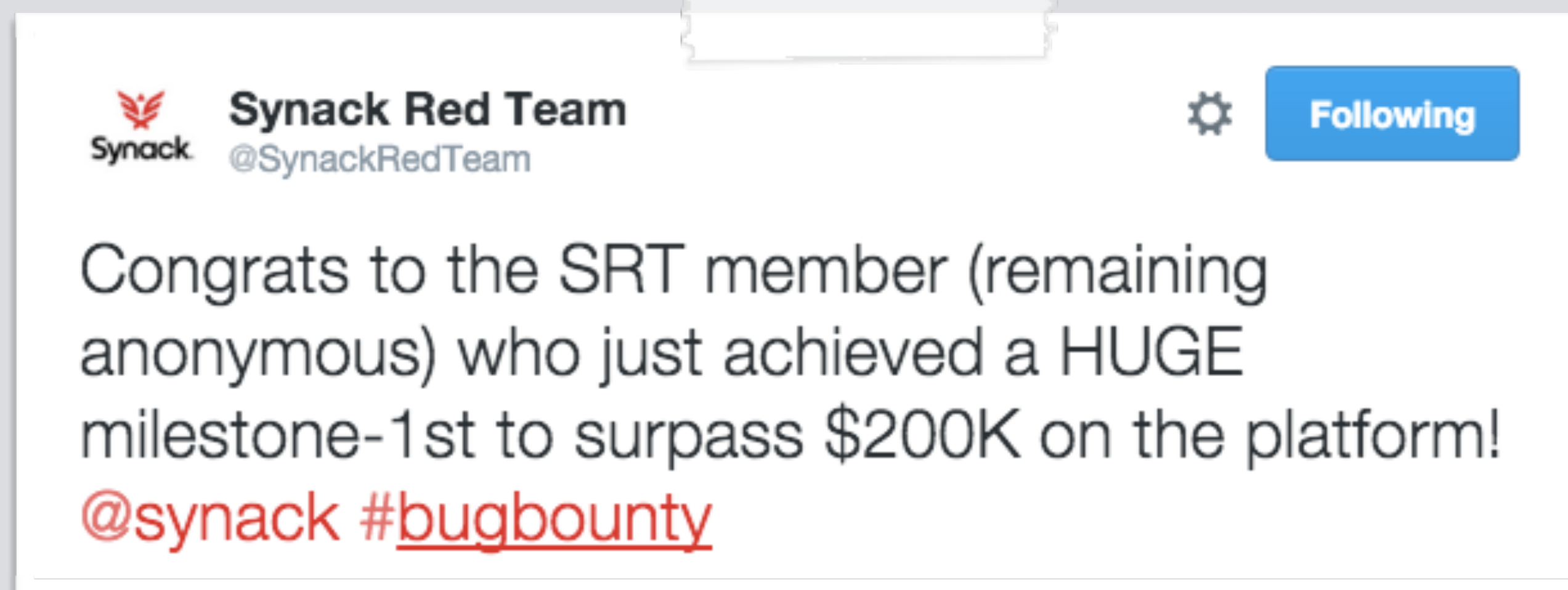
more bugs



quicker payouts




higher payouts



OUTLINE

steps to a happier, healthier 2016



health & happiness


thanks & credit



@thomasareed
@claud_xiao
@osxreverser

PART 0x1: OUTBREAKS

overview of recent OS X malware specimens



MALWARE ON OS X


yes; it exists and is getting more prevalent



"It doesn't get PC viruses. A Mac isn't susceptible to the thousands of viruses plaguing Windows-based computers." -apple.com (2012)



2014: *"nearly 1000 unique attacks on Macs; 25 major families"*
-kasperksy



2015: OS X most vulnerable software by CVE count
-cve details



2015: *"The most prolific year in history for OS X malware...5x more OS X malware appeared in 2015 than during the previous five years combined"*
-bit9

OS X/iWORM

‘standard’ backdoor, providing survey, download/execute, etc.

Type	Name (Order by: Uploaded, Size, ULed by, SE, LE)
Applications (Mac)	Adobe Photoshop CS6 for Mac OSX Uploaded 07-26 23:11, Size 988.02 MiB, ULed by aceprog
Applications (Mac)	Parallels Desktop 9 Mac OSX Uploaded 07-31 00:19, Size 418.43 MiB, ULed by aceprog
Applications (Mac)	Microsoft Office 2011 Mac OSX Uploaded 07-20 19:04, Size 910.84 MiB, ULed by aceprog
Applications (Mac)	Adobe Photoshop CS6 Mac OSX Uploaded 07-26 23:18, Size 988.02 MiB, ULed by aceprog

infected torrents

Key	Type	Value
▼ Root	Dictionary	(3 items)
Label	String	com.JavaW
▼ ProgramArguments	Array	(1 item)
Item 0	String	/Library/Application Support/JavaW/JavaW
RunAtLoad	Boolean	YES

launch daemon plist

```
# fs_usage -w -f filesys
20:28:28.727871 open  /Library/LaunchDaemons/com.JavaW.plist
20:28:28.727890 write B=0x16b
```


persisting




launch daemon



survey



download



execute

OS X/CRISIS (RCSMAC)

hackingteam's implant; collect all things!

```
144 - (BOOL)saveSLIPList: (id)anObject atPath: (NSString *)aPath
145 {
146     // AV evasion: only on release build
147     AV_GARBAGE_006
148
149     BOOL success = [anObject writeToFile: aPath
150                          atomically: YES];
151 }
```

⏏ ⏩ ⏪ ⏴ ⏵ ⏶ ⏷ ⏸ ⏹ ⏺ ⏻ ⏼ ⏽ ⏾ ⏿ RCSMac > ⏶ Thread 1 > ⏶ 0 -

(lldb) po aPath

/Users/patrick/Library/LaunchAgents/com.apple.loginStoreagent.plist

persistence (leaked source code)



launch agent



rootkit component



*"HackingTeam Reborn;
Analysis of an RCS Implant Installer"*

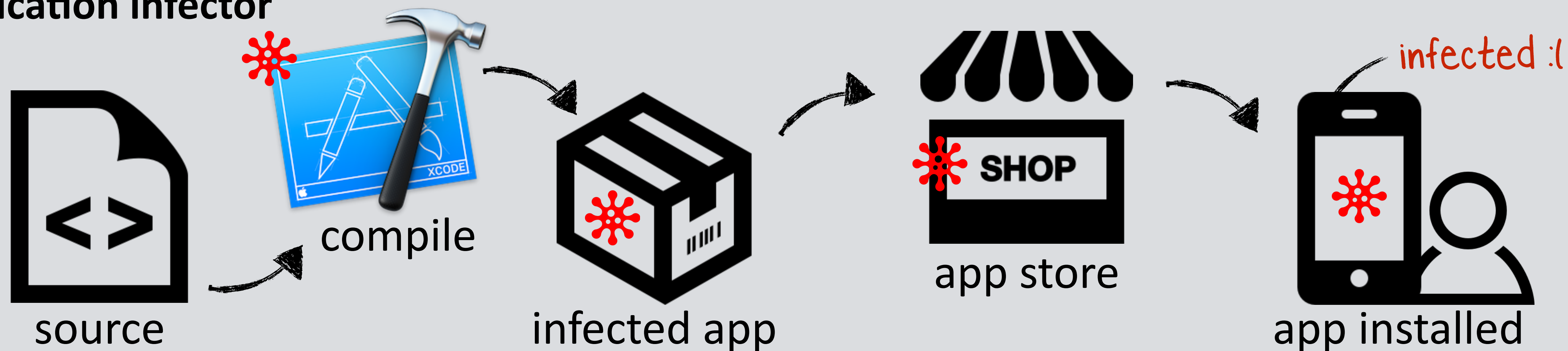
```
// modules keywords
#define MODULES_KEY           @"modules"
#define MODULES_TYPE_KEY      @"module"
#define MODULES_ADDBK_KEY     @"addressbook"
#define MODULES_MSGS_KEY      @"messages"
#define MODULES_POS_KEY       @"position"
#define MODULES_DEV_KEY       @"device"
#define MODULES_CLIST_KEY     @"calllist"
#define MODULES_CAL_KEY       @"calendar"
#define MODULES_MIC_KEY       @"mic"
#define MODULES_SNP_KEY       @"screenshot"
#define MODULES_URL_KEY       @"url"
#define MODULES_APP_KEY       @"application"
#define MODULES_KEYL_KEY      @"keylog"
#define MODULES_CLIP_KEY      @"clipboard"
#define MODULES_CAMERA_KEY    @"camera"
```



intelligence collection

OS X/XCODEGHOST

application infector

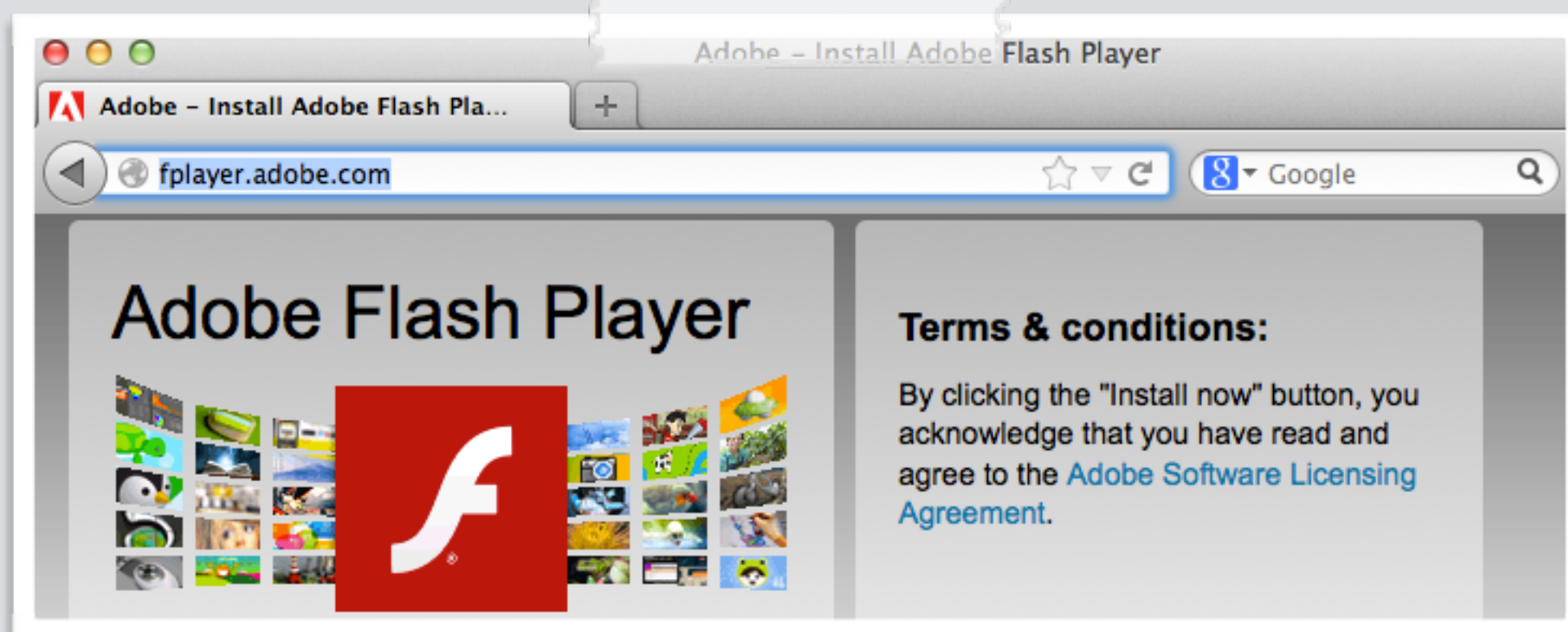


```
$ less Xcode.app/Contents/PlugIns/Xcode3Core.ideplugin/Contents/SharedSupport/Developer/Library/Xcode/  
Plug-ins/CoreBuildTasks.xcplugin/Contents/Resources/Ld.xcspec  
...  
DefaultValue = "$(LD_FLAGS) $(SECTORDER_FLAGS) $(OTHER_LDFLAGS) $(OTHER_LDFLAGS_$(variant)) $  
(OTHER_LDFLAGS_$(arch)) $(OTHER_LDFLAGS_$(variant)_$(arch)) $(PRODUCT_SPECIFIC_LDFLAGS)  
-force_load $(PLATFORM_DEVELOPER_SDK_DIR)/Library/Frameworks/CoreServices.framework/CoreServices";
```


modified LD.xcspec file

OS X/GENIEO (INKEEPR)

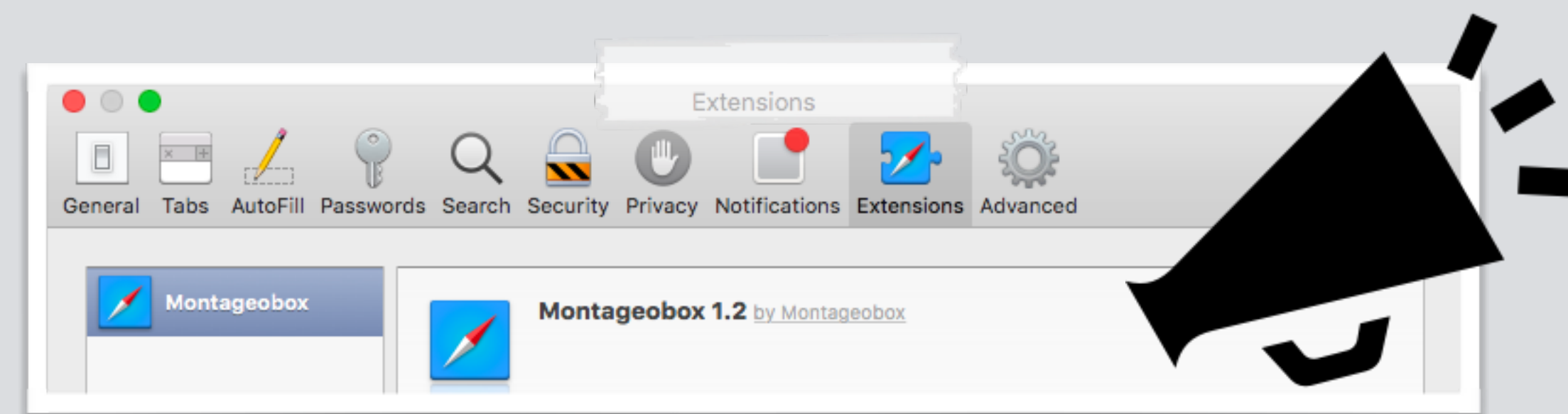
most prolific os x adware



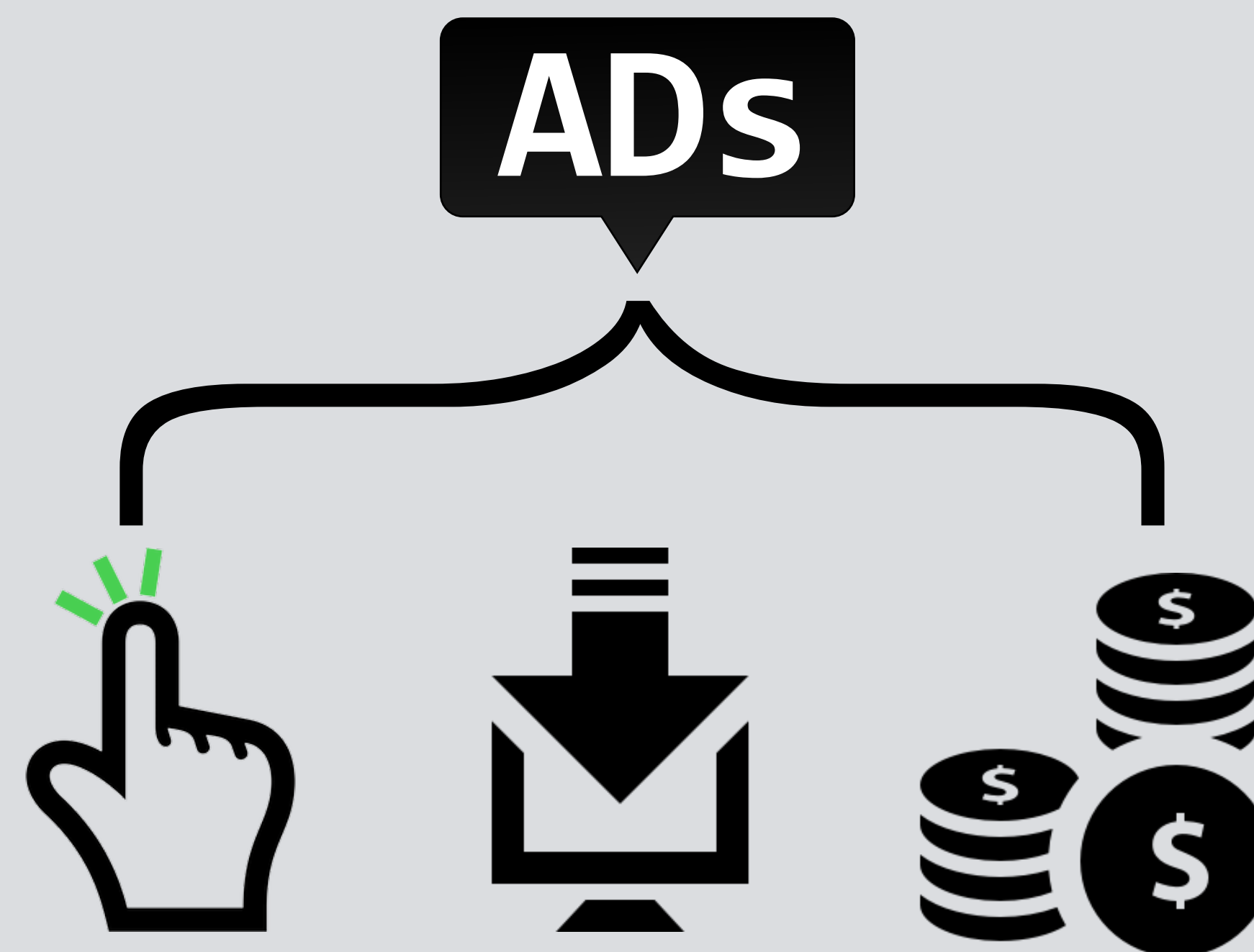
fake installers



bundled with apps





browser extension(s)



OS X/BACKDOOR(?)

bot/backdoor that exploits MacKeeper



"[a] flaw in MacKeeper's URL handler implementation allows arbitrary remote code execution when a user visits a specially crafted webpage" -bae systems

```
<script>  
window.location.href =  
'com-zeobit-command:///i/ZBAppController/performActionWithHelperTask:  
arguments:/<BASE_64_ENCODED_STUB>';  
...
```

exploit & payload

```
curl -A 'Safari' -o /Users/Shared/dufh  
http://<redacted>/123/test/qapucin/bieber/210410/cormac.mcr;  
chmod 755 /Users/Shared/dufh;  
cd /Users/Shared;  
./dufh
```




launch agent




survey



shell



download




execute

OS X/CARETO ('MASK')

'cyber-espionage backdoor'

encoded strings



phishing/exploits

```
lea    rdi, encodedServer ; "\x16d\n~\x1AcM!"...
mov    rsi, decodedServer
call   __Dcd

...

mov    rdi, decodedServer
mov    esi, cs:_port
call   _sbd_connect
```

disassembly

```
$ 1ldb OSX_Careto
(1ldb) target create "OSX_Careto"
Current executable set to 'OSX_Careto' (x86_64).

(1ldb) b _Dcd
Breakpoint 1: where = OSX_Careto`_Dcd,

...

$ (1ldb) x/s decodedServer
0x100102b40: "itunes212.appleupdt.com"
```

debugging (decoding C&C)




launch agent

```
[~/Library/LaunchAgents/
com.apple.launchport.plist]
```

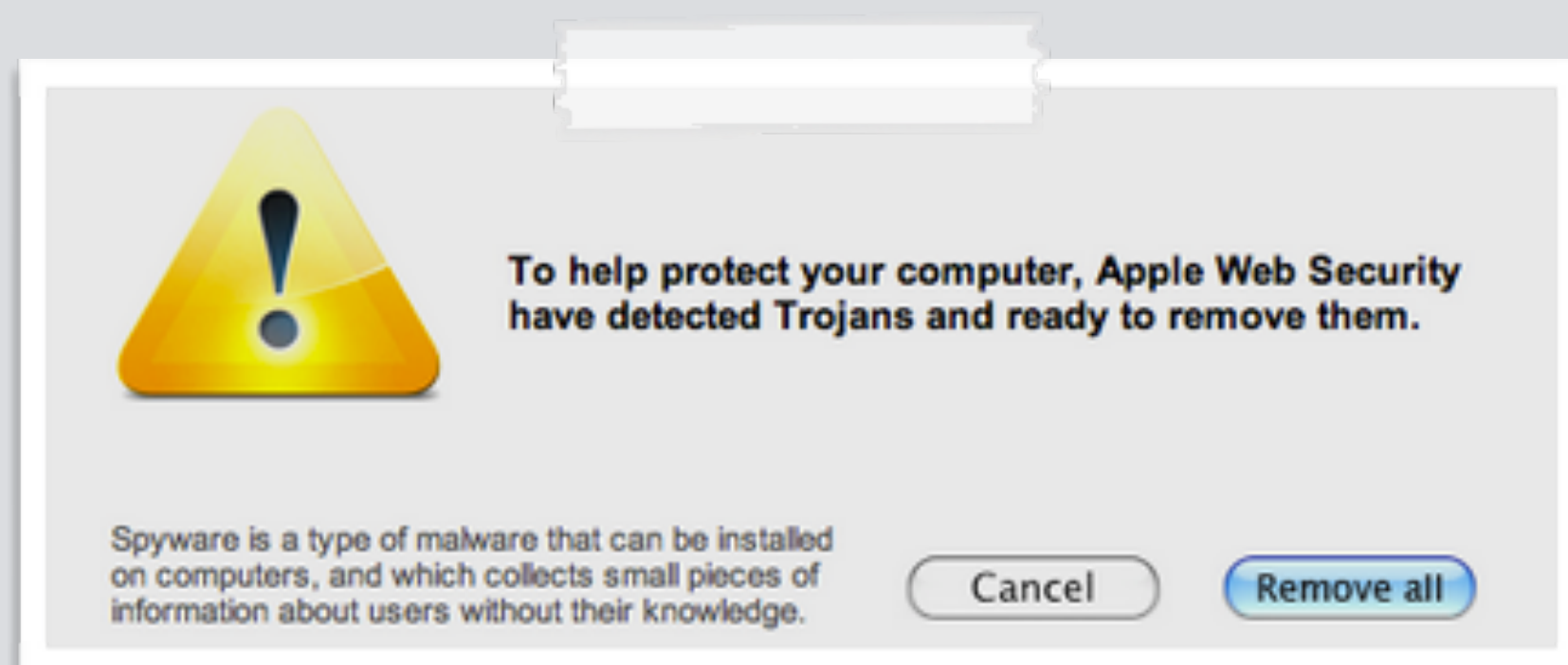

PART 0x2: VIROLOGY

study of os x malware characteristics & commonalities



INFECTION VECTORS

method 0x1: via user-interaction



rogue "AV" products



fake installers/updates



fake codecs



poor naive users



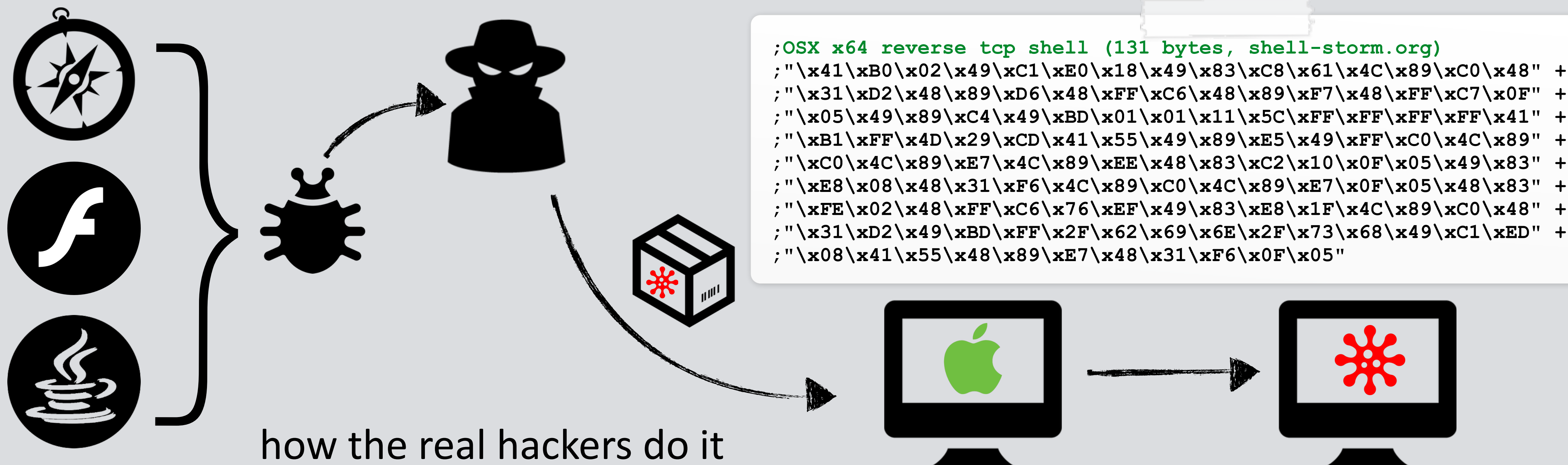
infected torrents

INFECTION VECTORS

method 0x2: exploits

"interested in buying zero-day vulnerabilities with RCE exploits for the latest versions of ...Safari? ...exploits allow to embed and remote execute custom payloads and demonstrate modern [exploitation] techniques on OS X"

-V. Toropov (email to hackingteam)

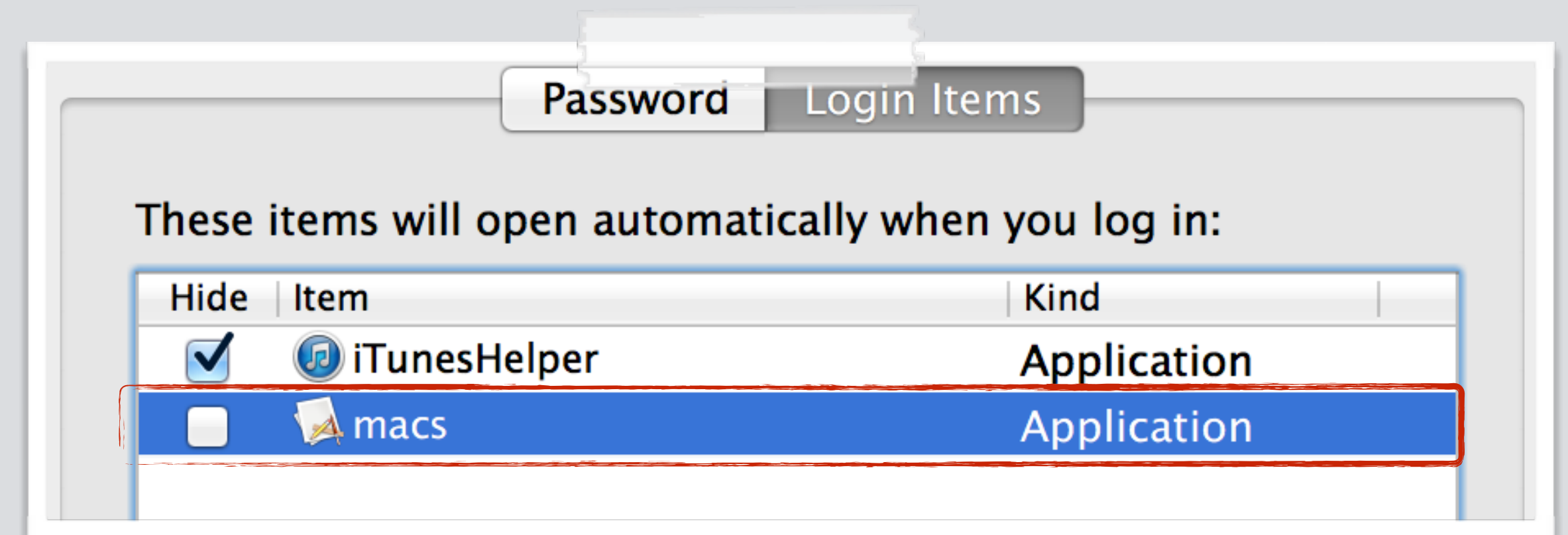


PERSISTENCE

many options, few used



1 launch daemons & agents



2 user login items



3 browser extensions & plugins

~20 techniques

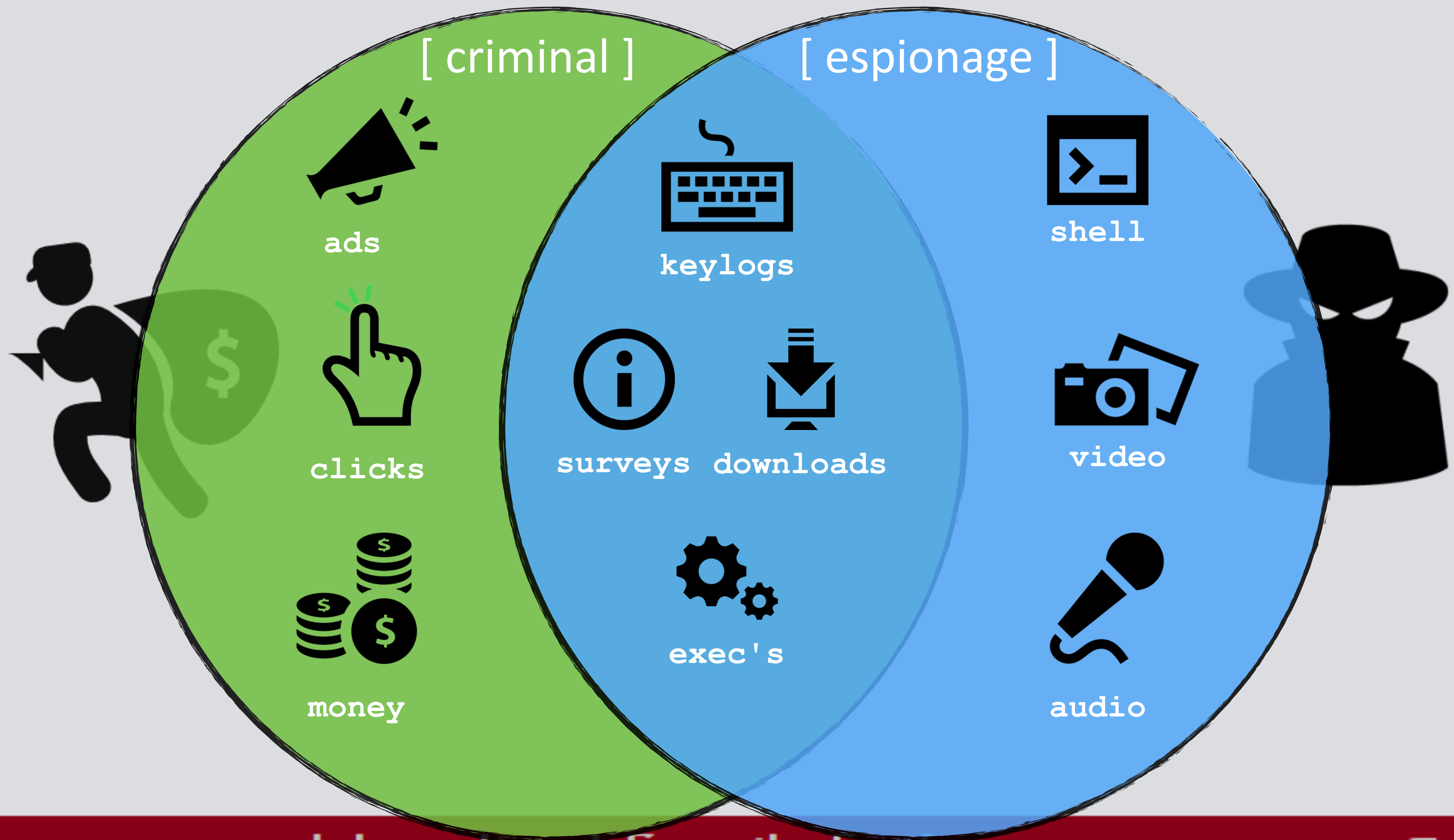


[RSA 2015]

"Malware Persistence on OS X"

FEATURES

dependent on the goals of the malware



SUMMARY

the current state of OS X malware



infection

- ▶ trojans/phishing
- ▶ some exploits



persistence

- ▶ well known methods
- ▶ majority: launch items



self-defense

- ▶ minimal obfuscation
- ▶ trivial to detect/remove



stealth

- ▶ 'hide' in plain site
- ▶ rootkits? not common



features

- ▶ poorly implemented
- ▶ suffice for the job




psp bypass

- ▶ occasional anti-AV
- ▶ no psp detection

PART 0x3: DIAGNOSTICS

are you possibly infected?




VISUALLY OBSERVABLE INDICATORS

more often than not, you're not infected...


most not trivially observable!



unlikely malware



possibly malware



"my computer is so slow"




"there are tons of popups"

"it keeps crashing"



"my homepage and search engine are weird"




"so many processes"



"my computer says its infected"

VISUALLY OBSERVABLE INDICATORS

generic alerts may indicate the presence of malware



osxMalware
installed a launch daemon or agent



osxMalware

process id: 74090
process path: /Users/patrick/Downloads/osxMalware.app/Contents/MacOS/osxMalware

com.malware.persist.plist


startup file: /Users/patrick/Library/LaunchAgents/com.malware.persist.plist
startup binary: /usr/bin/malware.bin

☐ remember

Block

Allow

persistence (**BlockBlock**)



malware

wants to connect to **www.████████.com** on port 80 (http)

Forever

Until Quit

- ☐ Any Connection
☐ Only port 80 (http)
☐ Only **www.████████.com**
☒ Only **www.████████.com** and port 80 (http)



Deny

Allow

network access (**LittleSnitch**)



note: such tools do not attempt to directly detect malware per-se...

STEP 0x1: KNOWN MALWARE

any known malware running on your system?

TaskExplorer

Flat View | Filter Tasks

Process	Path	VirusTotal Ratio	Info	Show
opendirectoryd (75)	/usr/libexec/opendirectoryd	0/55	info	show
OSX_Careto (820)	/Users/user/Desktop/OSX_Careto	37/57	info	show
pboard (367)	/usr/sbin/pboard	0/55	info	show
pbs (369)	/System/Library/CoreServices/pbs	0/54	info	show
periodic-wrapper (658)	/usr/libexec/periodic-wrapper	0/57	info	show
periodic-wrapper (661)	/usr/libexec/periodic-wrapper	0/57	info	show
photolibraryd (381)	/System/Library/PrivateFrameworks/PhotoLibraryPrivate.framework/Versions/A/Support/photolibraryd	0/54	info	show

dylibs | files | network | Filter Dylibs

dyld
/usr/lib/dyld

libauto.dylib
/usr/lib/libauto.dylib

libc++.1.dylib
/usr/lib/libc++.1.dylib

libc++abi.dylib
/usr/lib/libc++abi.dylib

libcache.dylib
/usr/lib/system/libcache.dylib

libcommonCrypto.dylib
/usr/lib/system/libcommonCrypto.dylib

libcompiler_rt.dylib
/usr/lib/system/libcompiler_rt.dylib

Flagged Items

Process	Path	VirusTotal Ratio	Info	Show
OSX_Careto (820)	/Users/user/Desktop/OSX_Careto	37/57	info	show
InKeepr (2124)	/Applications/InKeepr.app/Contents/MacOS/InKeepr	1/55	info	show
JavaW (2009)	/Users/user/Downloads/malware/iWorm/JavaW	28/53	info	show

VT ratios

0/55 | info | show

0/55

0/55



STEP 0x2: SUSPICIOUS PROCESSES

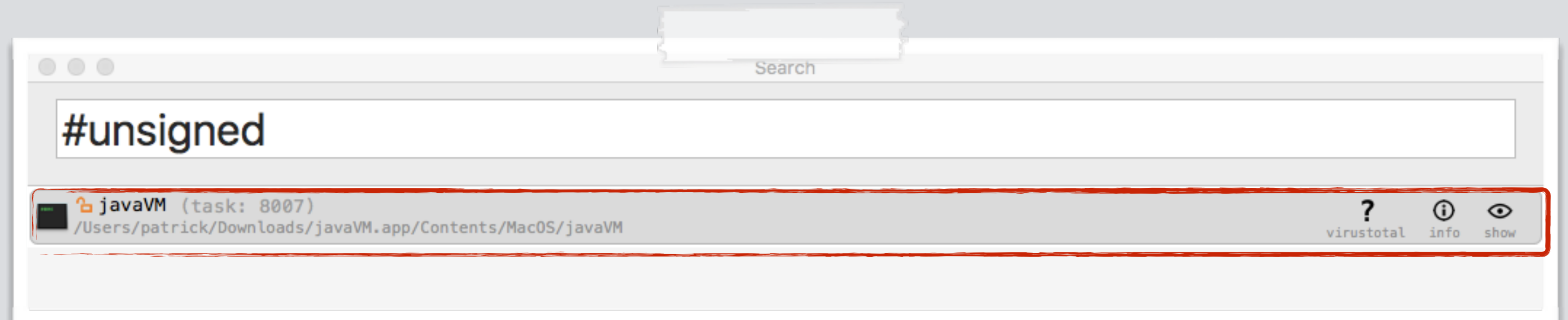
any unrecognized binaries running on your system?

“global search” for:



suspicious!


unsigned
+
unrecognized (by VT)
 + "apple"



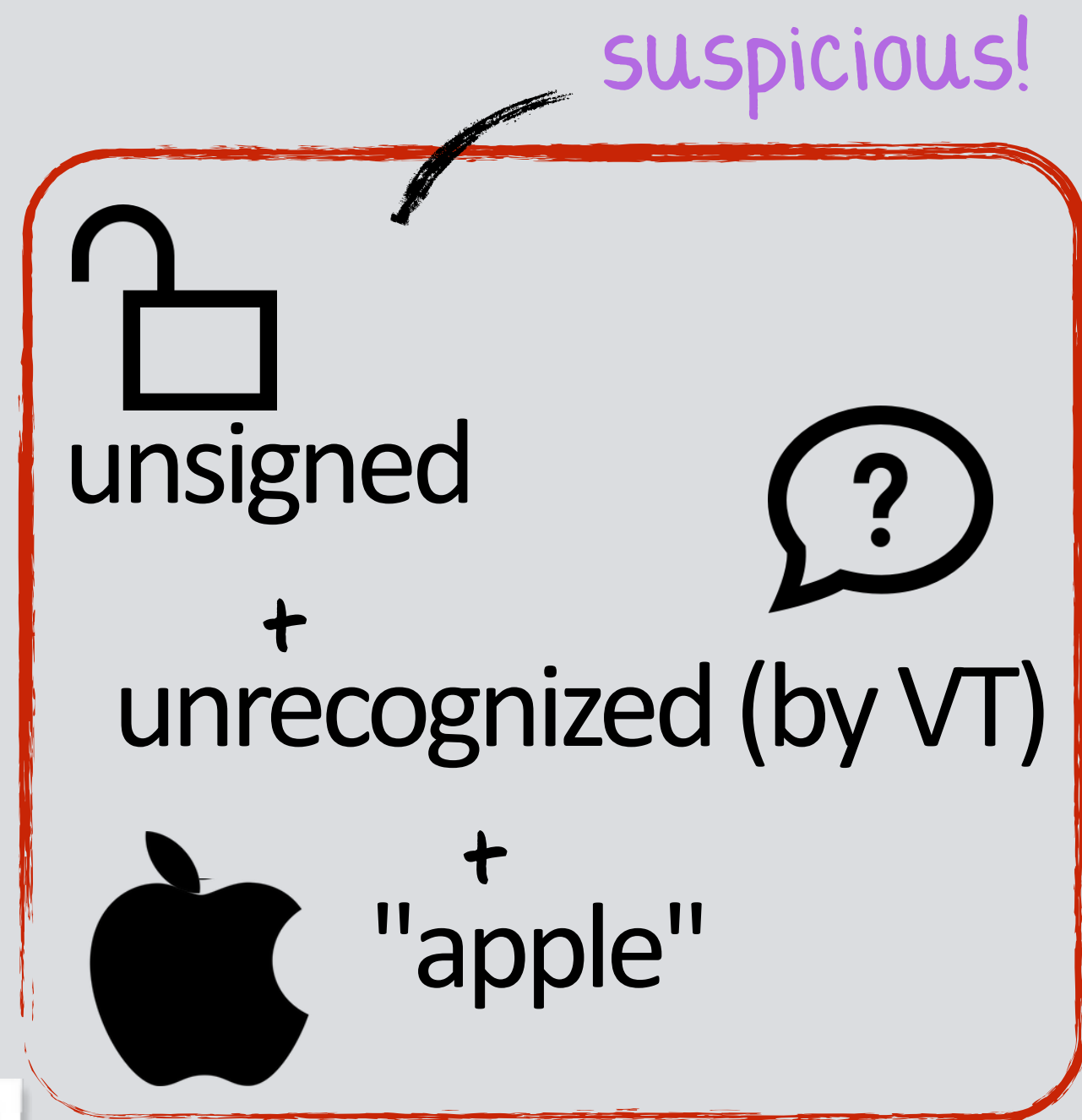
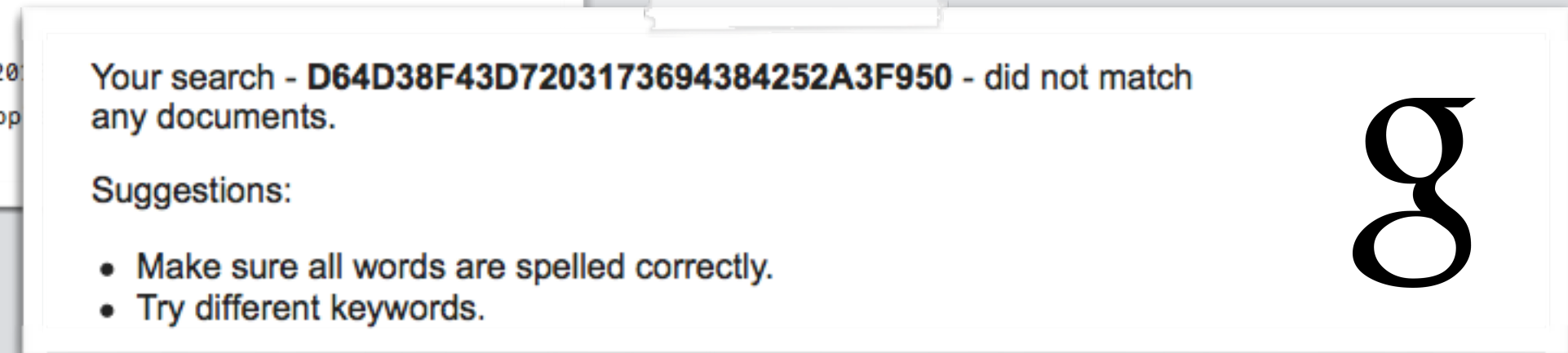
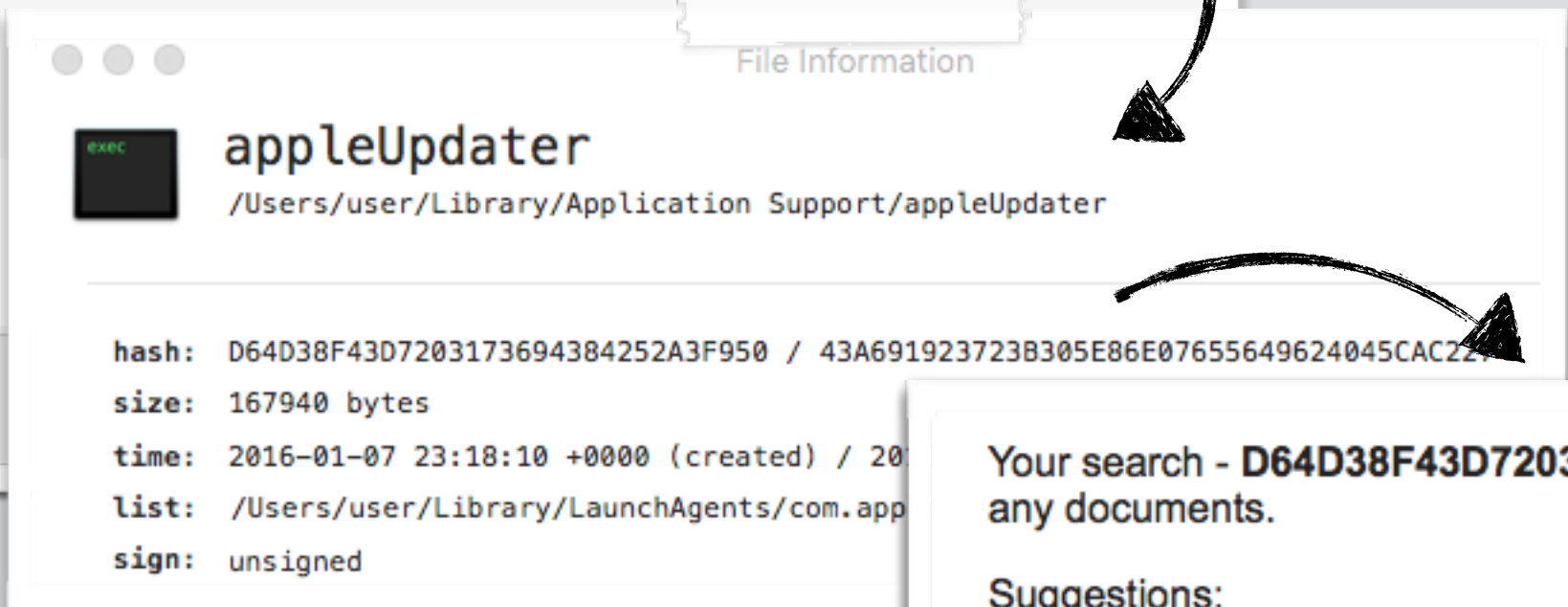
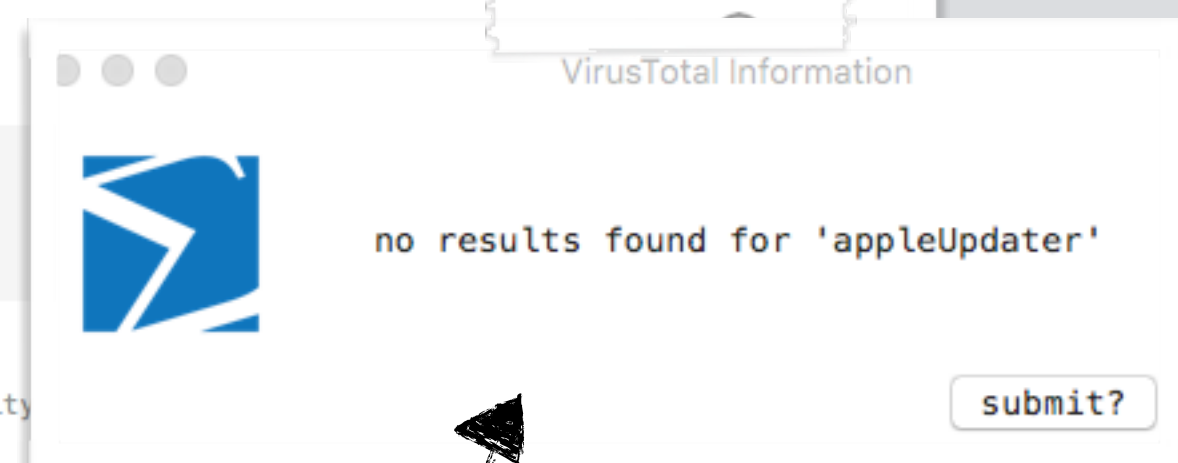
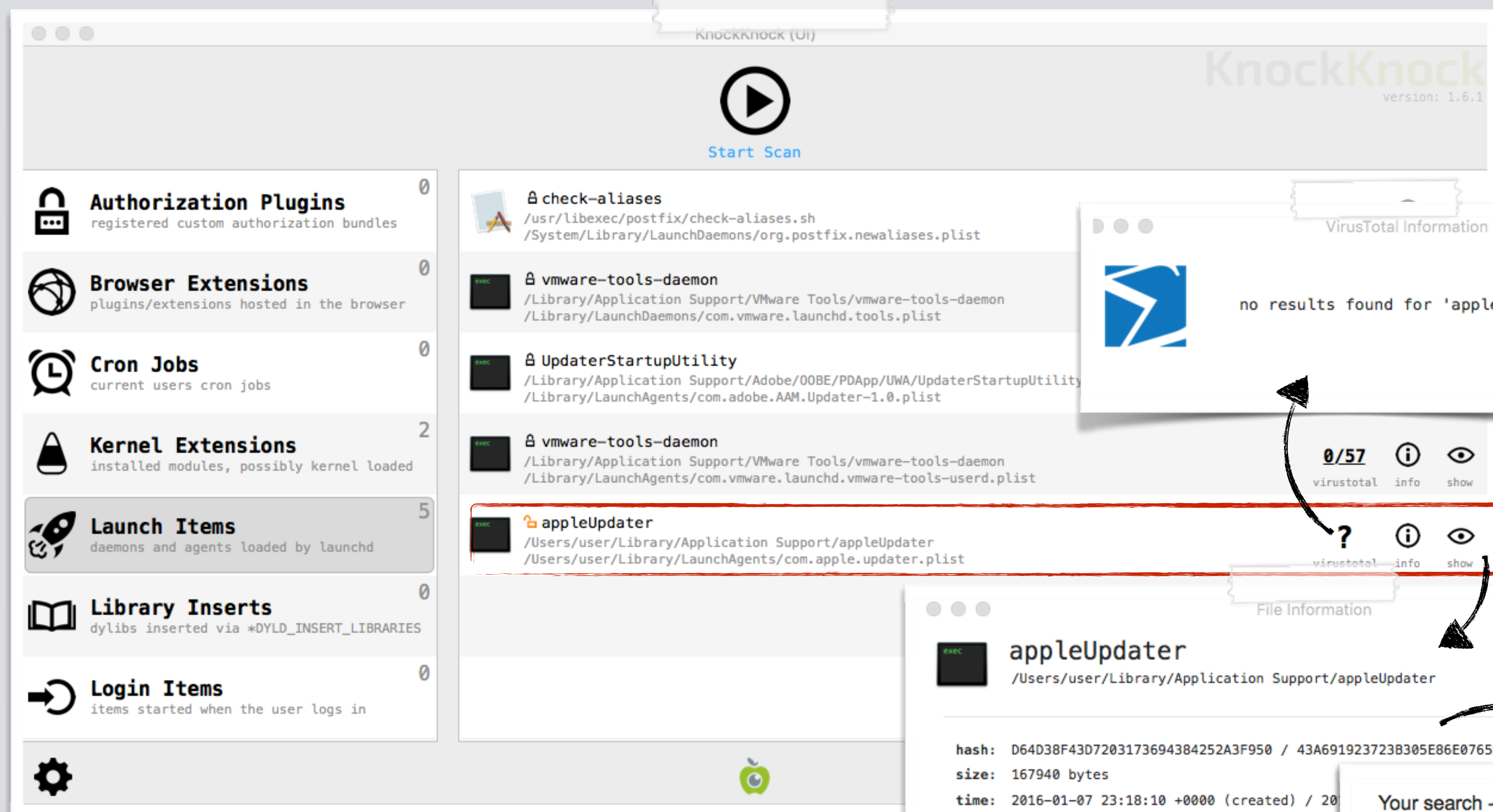
unsigned tasks



3rd-party tasks

STEP 0x3: SUSPICIOUS PERSISTENCE

any unrecognized binaries persisting on your system?



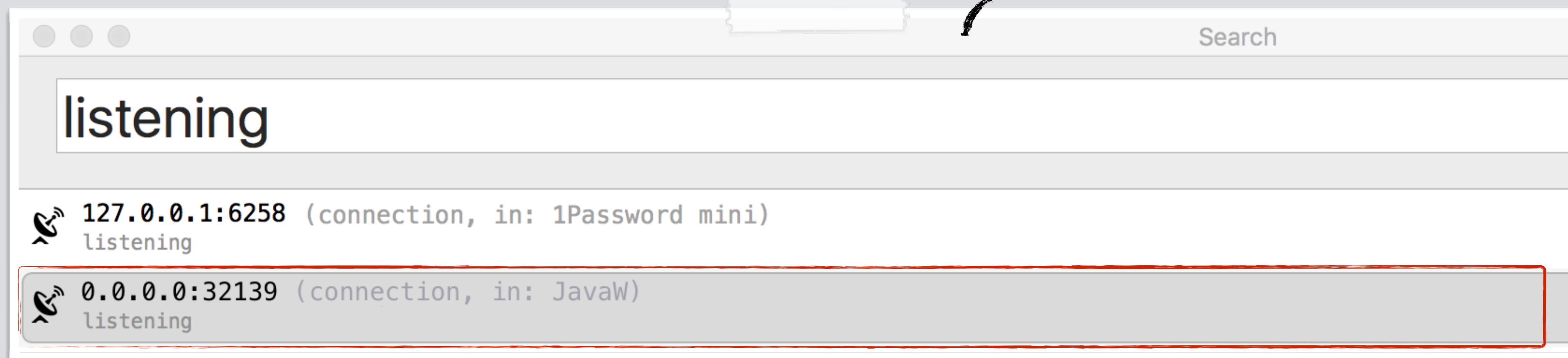
KnockKnock; enum. persistence

suspicious item

STEP 0x4: NETWORK I/O

odd ports or unrecognized connections?

or 'established' for connected sessions



iWorm ('JavaW') listening for attacker connection

```
# sudo lsof -i | grep ESTABLISHED

apspd      75      root    TCP 172.16.44.128:49508->17.143.164.32:5223 (ESTABLISHED)
apspd      75      root    TCP 172.16.44.128:49508->17.143.164.32:5223 (ESTABLISHED)
JavaW     1184    root    TCP 172.16.44.128:49532->188.167.254.92:51667 (ESTABLISHED)
```

iWorm connected to c&c server

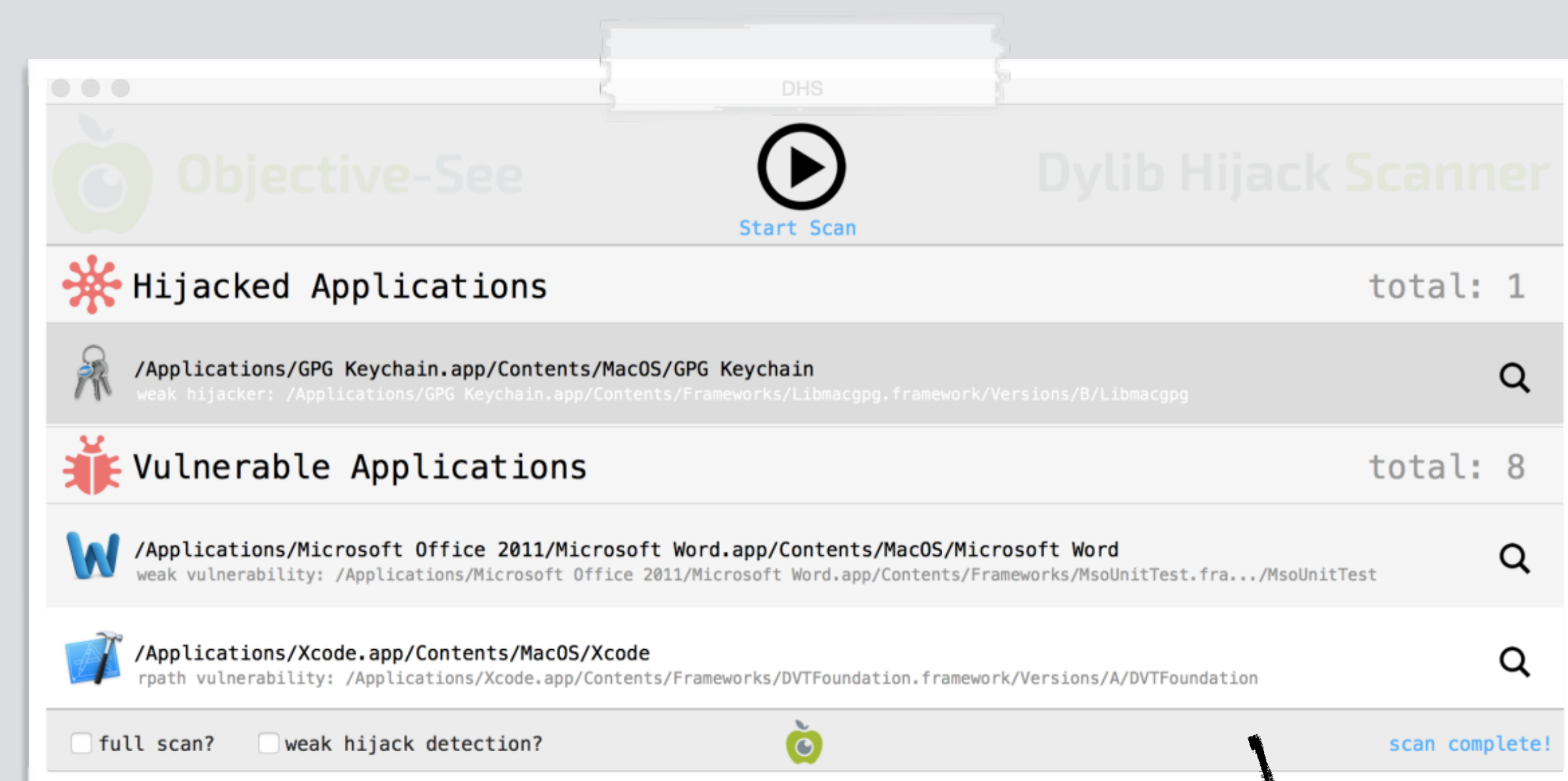
STEP 0x5: SUSPICIOUS KEXTS, HIJACKED DYLIBS, ETC.

countless other things to look for....

uncheck 'Show OS Kexts'



any suspicious kernel extensions?



hijacked dylibs?




[DefCon 2015]

"DLL Hijacking on OS X? #@%& Yeah! "

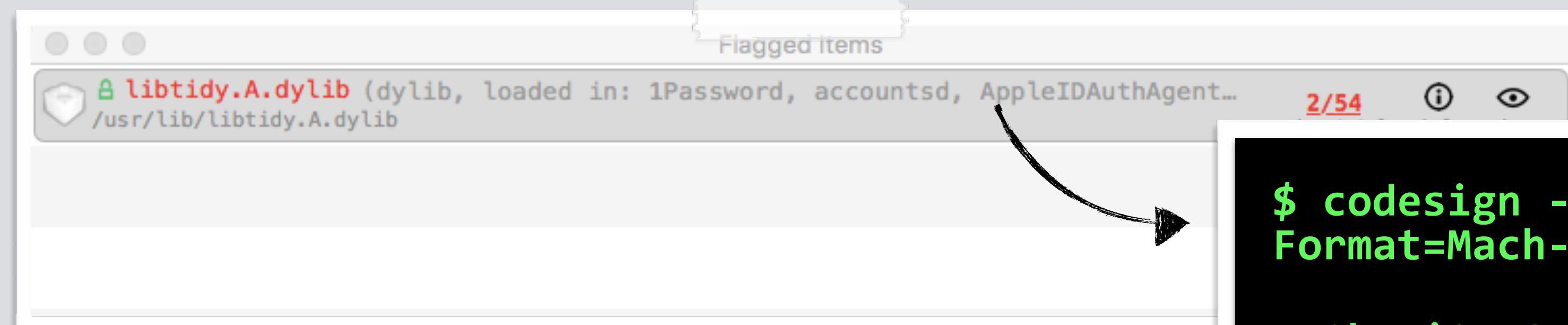
PART 0x4: ANALYSIS

determine if something is malicious....or not!?



CODE-SIGNING

examine the binary's code signature



signed by apple: not malware!

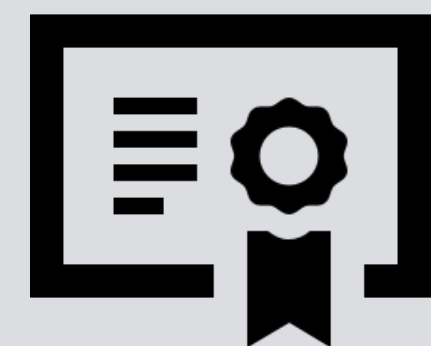
```
$ codesign -dvv /usr/lib/libtidy.A.dylib  
Format=Mach-O universal (i386 x86_64)
```



```
Authority=Software Signing  
Authority=Apple Code Signing Certification Authority  
Authority=Apple Root CA
```

libtidy dylib flagged by VT

libtidy is signed by apple proper



use **codesign** to display a binary's signing info

ex: `$ codesign -dvv <file>`

```
codesign -dvv OSX_Careto
```

```
OSX_Careto: code object is not signed at all
```

most malware; unsigned

GOOGLE THE HASH

may (quickly) tell you; known good || known bad

```
$ md5 appleUpdater  
MD5 (appleUpdater) = 2b30e1f13a648cc40c1abb1148cf5088
```

unknown hash
....might be odd



2b30e1f13a648cc40c1abb1148cf5088

2b30e1f13a648cc40c1abb1148cf5088 - did not match any documents.



SHA256: 0710be16ba8a36712c3cac21776c8846e29897300271f09ba0a41983e370e1a0

File name: 1342AC151EEA7A03D51660BB5DB018D9

Detection ratio: 37 / 57

known hash (OSX/Careto)

- ▶ 3rd-party binaries, may produce zero hits on google
- ▶ 0% detection on virustotal doesn't mean 100% not malware

STRINGS

quickly triage a binary's functionality

```
$ strings -a OSX_Careto
```

```
reverse lookup of %s failed: %s  
bind(): %s  
connecting to %s (%s) [%s] on port %u  
executing: %s
```

```
cM!M>  
`W9_c  
[0;32m
```

networking &
exec logic

encoded strings

strings; osx/careto



use with the -a flag



google interesting strings

```
$ strings -a JavaW
```


```
$Info: This file is packed with the UPX executable packer  
$Id: UPX 3.91 Copyright (C) 1996-2013 the UPX Team.
```

packed (UPX)

strings; iWorm

FILE ATTRIBUTES

OS X natively support encrypted binaries



The file is encrypted. The disassembly of it will likely be useless.
Do you want to continue?


disassembling `Finder.app`

```
$ strings -a myMalware
infectUser:
ALOHA NULLCON!
```

```
$ ./protect myMalware
encrypted 'myMalware'
```

```
$ strings -a myMalware
n^jd[P5{Q
r_`EYFaJq07
```

encrypting the malware



encrypted with Blowfish



ourhardworkbythese
wordsguardedplease
dontsteal (c) AppleC



known malware:
~50% drop VT detection


FILE ATTRIBUTES

detecting encrypted binaries

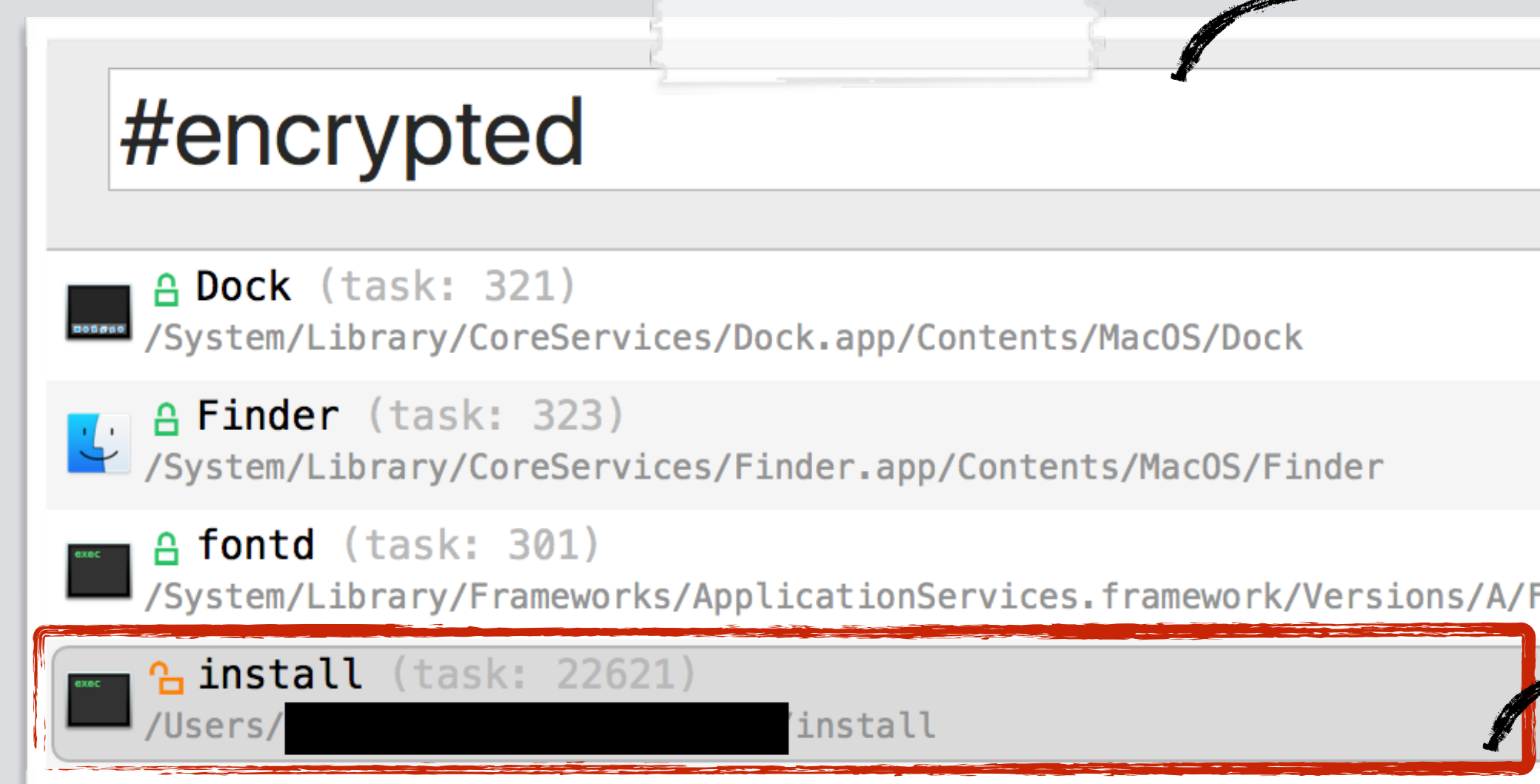
```
//check all load commands
for(int i = 0; i<[machoHeader[LOAD_CMDS] count]; i++)
{
    //grab load command
    loadCommand = [machoHeader[LOAD_CMDS] pointerAtIndex:i];

    //check text segment
    if(0 == strncmp(loadCommand->segname, SEG_TEXT, sizeof(loadCommand->segname))
    {
        //check if segment is protected
        if(SG_PROTECTED_VERSION_1 == (loadCommand->flags & SG_PROTECTED_VERSION_1))
        {
            //FILE IS ENCRYPTED
        }
    }
}
```

detecting encryption



TaskExplorer



FILE ATTRIBUTES

malware is often packed to 'hinder' detection/analysis

```
$ strings -a JavaW
```

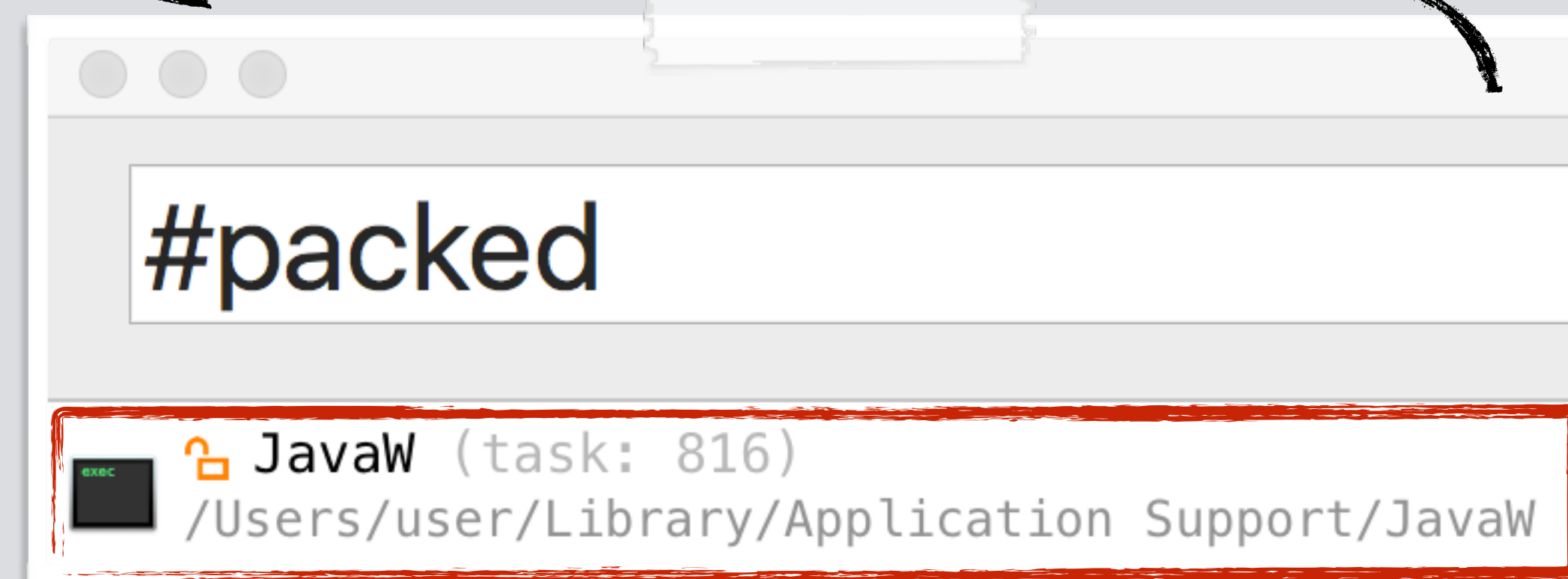
```
Info: This file is packed with the UPX executable packer http://upx.sf.net  
Id: UPX 3.09 Copyright (C) 1996-2013 the UPX Team. All Rights Reserved.
```

iWorm (JavaW); packed

```
//count all occurrences  
for(NSUInteger i = 0; i < length; i++)  
    occurrences[0xFF & (int)data[i]]++;  
  
//calc entropy  
for(NSUInteger i = 0;  
i < sizeof(occurrences)/sizeof(occurrences[0]); i++) {  
    //add occurrences to entropy  
    if(0 != occurrences[i])  
    {  
        //calc ratio  
        pX = occurrences[i]/(float)length;  
  
        //cumulative entropy  
        entropy -= pX*log2(pX);  
    }  
}
```

generic packer detection algorithm

TaskExplorer



view all packed tasks/dylibs

CLASSDUMP

extract class names, methods, & more...

```
$ class-dump RCSMac.app
@interface __m_MCore : NSObject
{
    NSString *mBinaryName;
    NSString *mSpoofedName;
}

- (BOOL)getRootThroughSLI;
- (BOOL)isCrisisHookApp:(id)arg1;
- (BOOL)makeBackdoorResident;
- (void)renameBackdoorAndRelaunch;

@end
```

rctamac (osx/crisis)

```
$ class-dump Installer.app

@interface ICDownloader :
    NSObject <NSURLConnectionDelegate>
{
    NSURL *_URL;
    NSString *_destPath;
    long long _httpStatusCode;
    NSString *_suggestedName;
}

- (void)startDownloading;

@interface NSURL (ICEncryptedFileURLProtocol)
+ (id)fileURLWithURL:(id)arg1;
+ (id)encryptedFileURLWithURL:(id)arg1;

@end
```

adware installer (InstallCore)

↓ <http://stevenygard.com/projects/class-dump/>

DYNAMIC FILE I/O

quickly determine binaries file-related actions

```
$ man fs_usage
FS_USAGE(1)                BSD General Commands Manual

fs_usage -- report system calls and page faults related to filesystem activity in real-time
```

fs_usage manpage

```
# fs_usage -w -f filesystem
```

```
open    /Users/user/Library/LaunchAgents/com.apple.updater.plist
write   F=2    B=0x4a
```

```
open    F=5    /Users/Shared/dufh
chmod   <rw-r-xr-x> /Users/Shared/dufh
```

```
unlink   ./mackeeperExploiter
```

1

persistence as launch agent
(com.apple.updater.plist)

2

installation (/Users/
Shared/dufh)

3

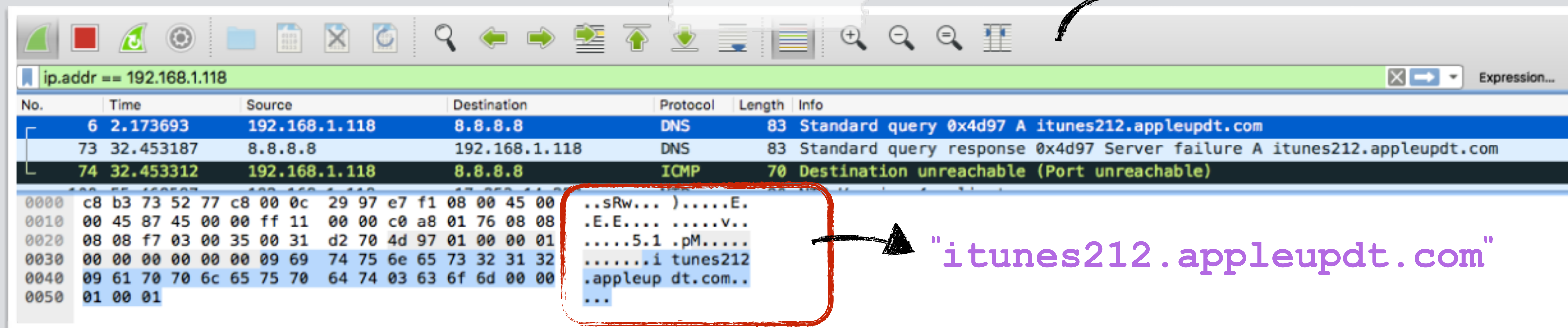
self deletion, cleanup

file i/o (mackeeper exploiter)

NETWORK I/O

gain insight into the binary's network communications

note: C&C is (now) offline



No.	Time	Source	Destination	Protocol	Length	Info
6	2.173693	192.168.1.118	8.8.8.8	DNS	83	Standard query 0x4d97 A itunes212.appleupdt.com
73	32.453187	8.8.8.8	192.168.1.118	DNS	83	Standard query response 0x4d97 Server failure A itunes212.appleupdt.com
74	32.453312	192.168.1.118	8.8.8.8	ICMP	70	Destination unreachable (Port unreachable)

Offset	Hex	ASCII
0000	c8 b3 73 52 77 c8 00 0c 29 97 e7 f1 08 00 45 00	..sRw...).....E.
0010	00 45 87 45 00 00 ff 11 00 00 c0 a8 01 76 08 08	.E.E....v..
0020	08 08 f7 03 00 35 00 31 d2 70 4d 97 01 00 00 015.1 .pM.....
0030	00 00 00 00 00 00 09 69 74 75 6e 65 73 32 31 32i tunes212
0040	09 61 70 70 6c 65 75 70 64 74 03 63 6f 6d 00 00	.appleup dt.com..
0050	01 00 01	...

osx/careto in wireshark



odd dns queries



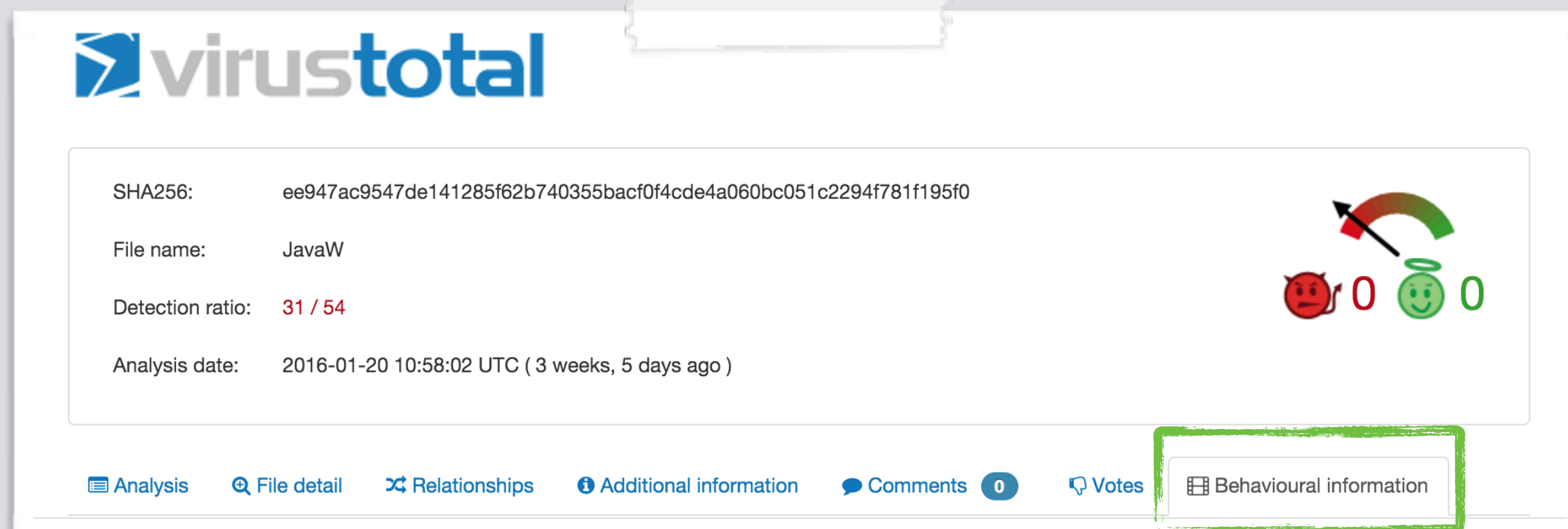
periodic beacons



(custom) encrypted traffic

VIRUSTOTAL SANDBOX

file i/o + network i/o, and more!



The screenshot shows the VirusTotal portal for a file named 'JavaW'. The SHA256 hash is 'ee947ac9547de141285f62b740355bacf0f4cde4a060bc051c2294f781f195f0'. The detection ratio is 31 / 54. The analysis date is 2016-01-20 10:58:02 UTC (3 weeks, 5 days ago). The 'Behavioural information' tab is highlighted with a green box.

SHA256: ee947ac9547de141285f62b740355bacf0f4cde4a060bc051c2294f781f195f0

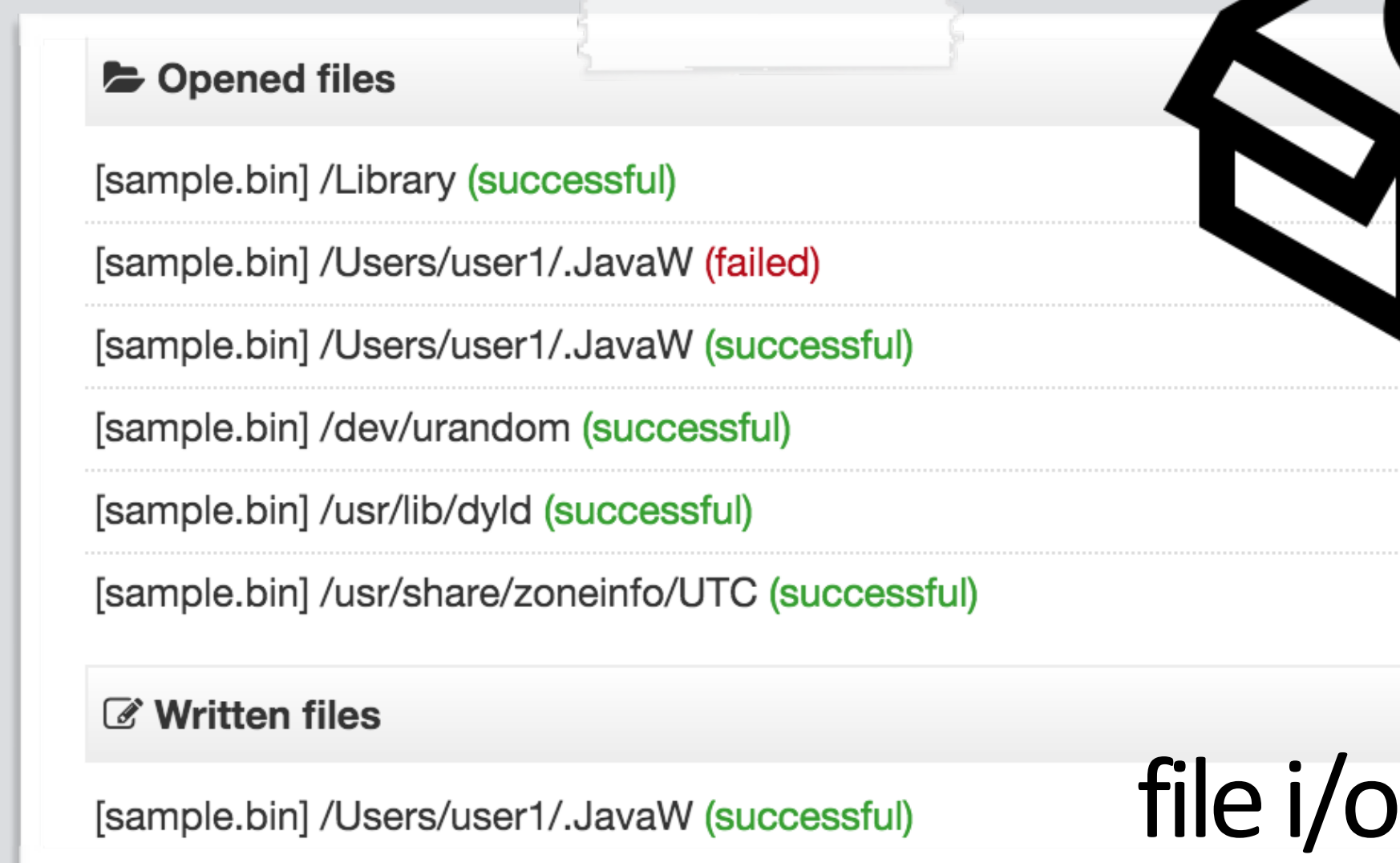
File name: JavaW

Detection ratio: 31 / 54

Analysis date: 2016-01-20 10:58:02 UTC (3 weeks, 5 days ago)

Analysis File detail Relationships Additional information Comments 0 Votes Behavioural information

virus total portal



The screenshot shows the 'Opened files' section of the VirusTotal sandbox. It lists several file operations with their success status. A green box highlights the 'Written files' section.

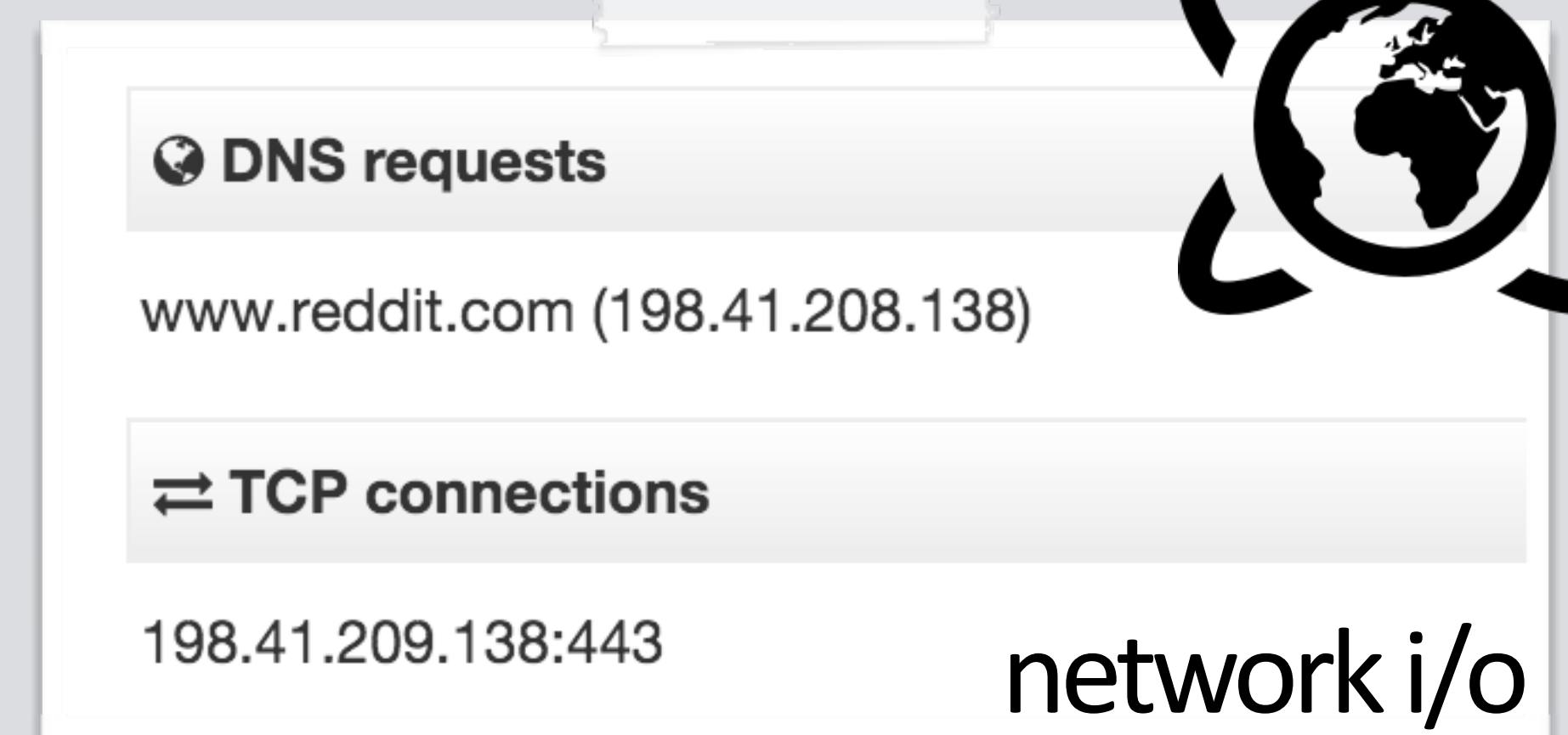
Opened files

- [sample.bin] /Library (successful)
- [sample.bin] /Users/user1/.JavaW (failed)
- [sample.bin] /Users/user1/.JavaW (successful)
- [sample.bin] /dev/urandom (successful)
- [sample.bin] /usr/lib/dyld (successful)
- [sample.bin] /usr/share/zoneinfo/UTC (successful)

Written files

- [sample.bin] /Users/user1/.JavaW (successful)

file i/o



The screenshot shows the 'DNS requests' and 'TCP connections' sections of the VirusTotal sandbox. A globe icon with four arrows is positioned to the right of the DNS requests section.

DNS requests

www.reddit.com (198.41.208.138)

TCP connections

198.41.209.138:443

network i/o



"VirusTotal += Mac OS X execution"

blog.virustotal.com/2015/11/virustotal-mac-os-x-execution.html

REVERSING OBJECTIVE-C

understand a few basic concepts

```
connectedToInternet(void) proc near

mov     rdi, cs:_OBJC_CLASS_$_NSURL
mov     rsi, cs:URLWithString ; "URLWithString:"
lea     rdx, cfstr_google ; "www.google.com"
mov     rax, cs:_objc_msgSend_ptr
call    rax ; objc_msgSend
...
```

internet check (mackeeper exploiter)

arg	name	(for) objc_msgSend
0	RDI	class
1	RSI	method name
2	RDX	1st argument
3	RCX	2nd argument
4	R8	3rd argument
5	R9	4th argument

calling convention (system v amd64 abi)

id objc_msgSend(id self, SEL op, ...)

Parameters


self	A pointer that points to the instance of the class that is to receive the message.
op	The selector of the method that handles the message.
...	A variable argument list containing the arguments to the method.

objc_msgSend function

DECOMPILATION

there's an app for that!

```
connectedToInternet(void) proc near  
  
mov     rdi, cs:_OBJC_CLASS_$_NSURL  
mov     rsi, cs:URLWithString_  
lea     rdx, cfstr_google ; "www.google.com"  
mov     rax, cs:_objc_msgSend_ptr  
call    rax  
...
```



hopper.app

<http://www.hopperapp.com>

```
int connectedToInternet()  
{  
    rax = [NSURL URLWithString:@"http://www.google.com"];  
    rdx = rax;  
  
    var_38 = [NSData dataWithContentsOfURL:rdx];  
    if (var_38 != 0x0) {  
        var_1 = 0x1;  
    }  
    else {  
        var_1 = 0x0;  
    }  
    rax = var_1 & 0x1 & 0xff;  
    return rax;  
}
```

decompilation; internet check (mackeeper exploiter)



DEBUGGING

using lldb; os x's debugger

```
$ lldb newMalware  
(lldb) target create "/Users/patrick/malware/newMalware"  
Current executable set to '/Users/patrick/malware/newMalware' (x86_64).
```

beginning a debugging session


see: "Gdb to LLDB Command Map"

command	description	example
r	launch (run) the process	
b	breakpoint on function	b system
br s -a <addr>	breakpoint on a memory add	br s -a 0x10001337
si/ni	step into/step over	
po	print objective-C object	po \$rax
reg read	print all registers	

common lldb commands

PART 0x5: HEALTH & HAPPINESS

how do i protect my personal macs?



APPLE'S OS X SECURITY MITIGATIONS?


gatekeeper, xprotect, SIP, code-signing, et al...



"Security & privacy are fundamental to the design of all our hardware, software, and services" -tim cook



▶ "Gatekeeper Exposed"
(Shmoocon)



▶ "Writing Bad@ss OS X Malware"
(Blackhat)

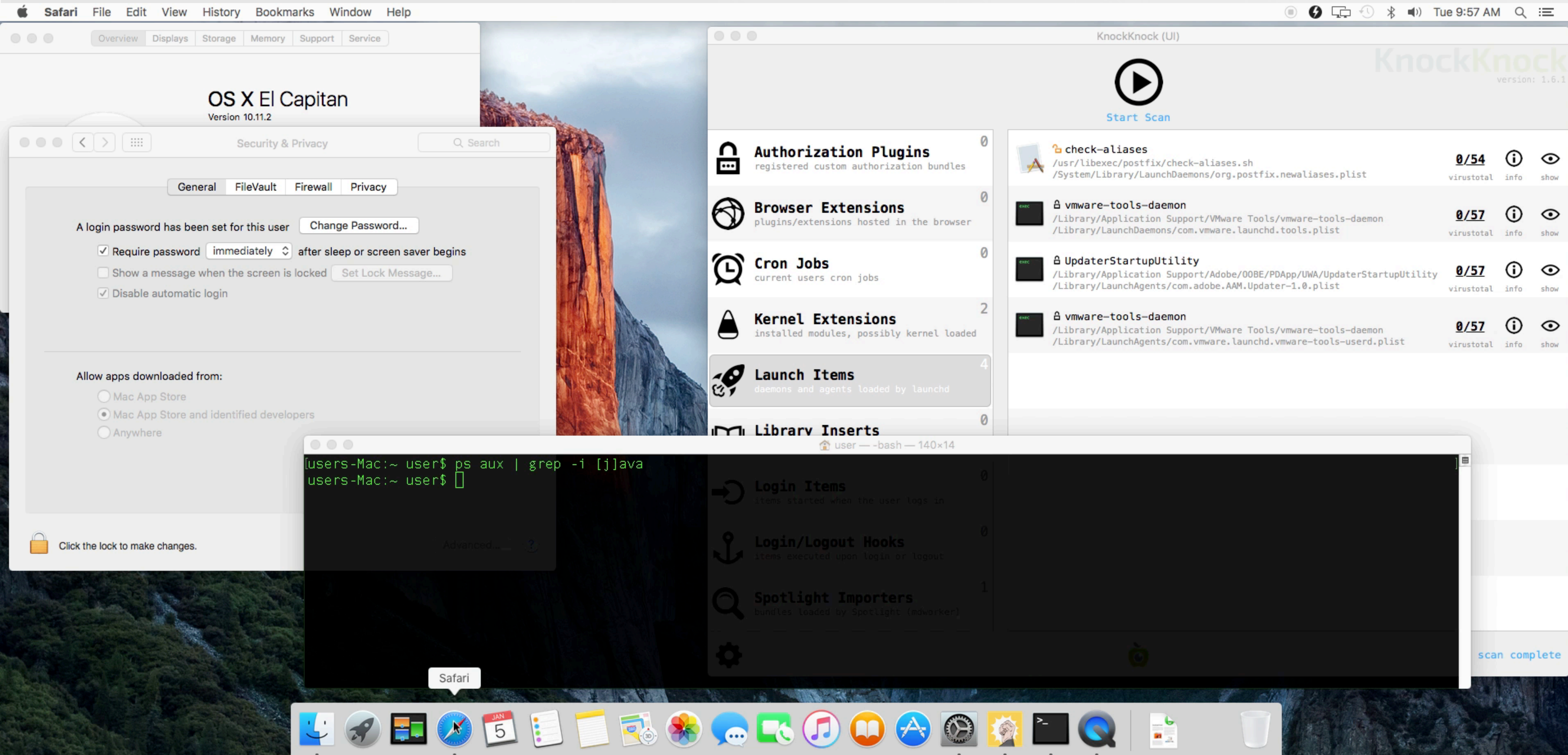


▶ "Attacking the XNU Kernel in El Capitan"
(BlackHat)



▶ "OS X El Capitan-Sinking the S/h\IP"
▶ "Memory Corruption is for Wussies!"
(SysScan)

DEMO (GATEKEEPER BYPASS)



OS X LOCKDOWN

hardens OS X & reduces its attack surface

github.com/SummitRoute/osxlockdown

```
# ./osxlockdown
[PASSED] Enable Auto Update
[PASSED] Disable Bluetooth
[PASSED] Disable infrared receiver
[PASSED] Disable AirDrop
...
```

```
osxlockdown 0.9
Final Score 86%; Pass rate: 26/30
```

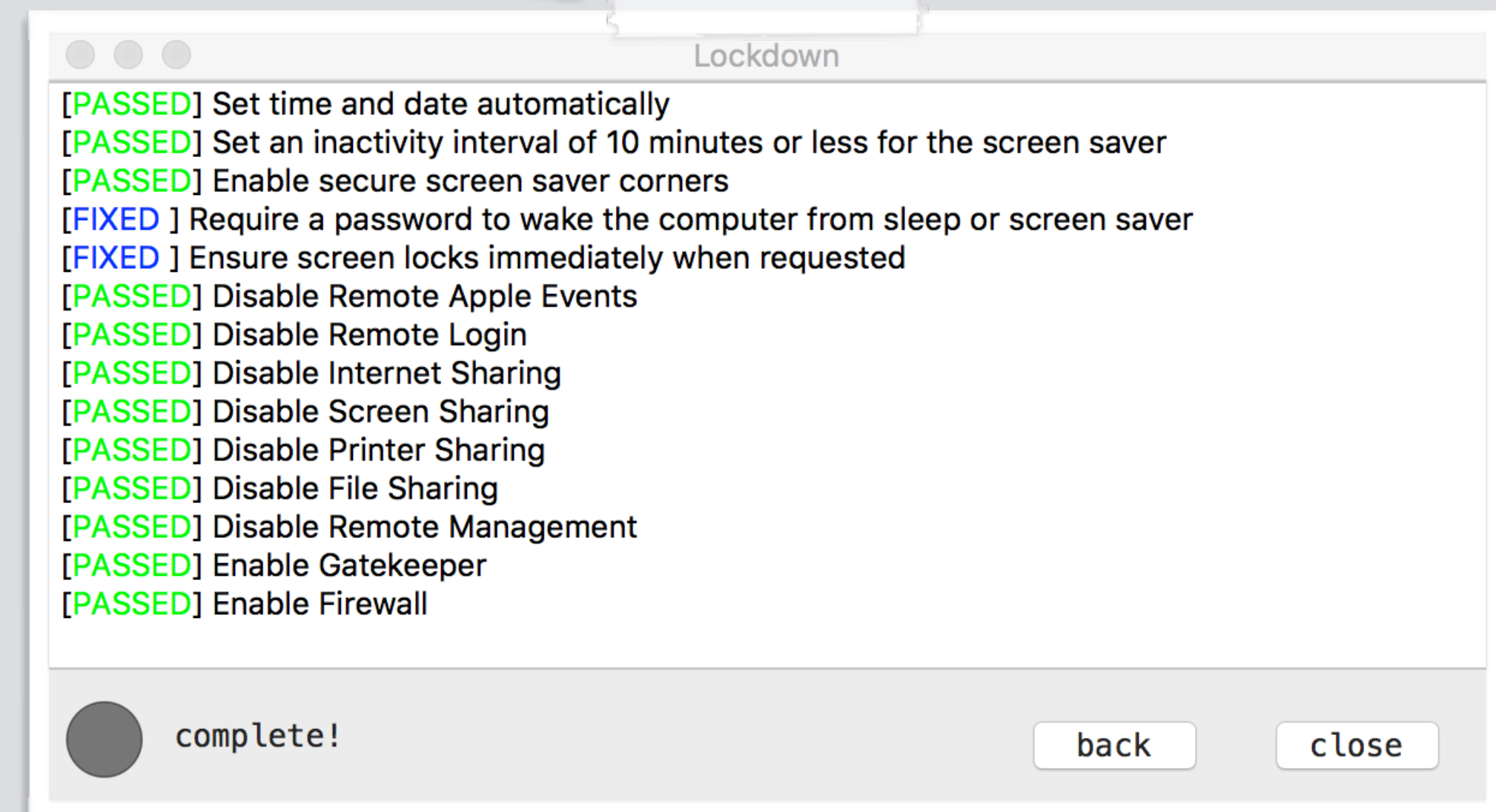
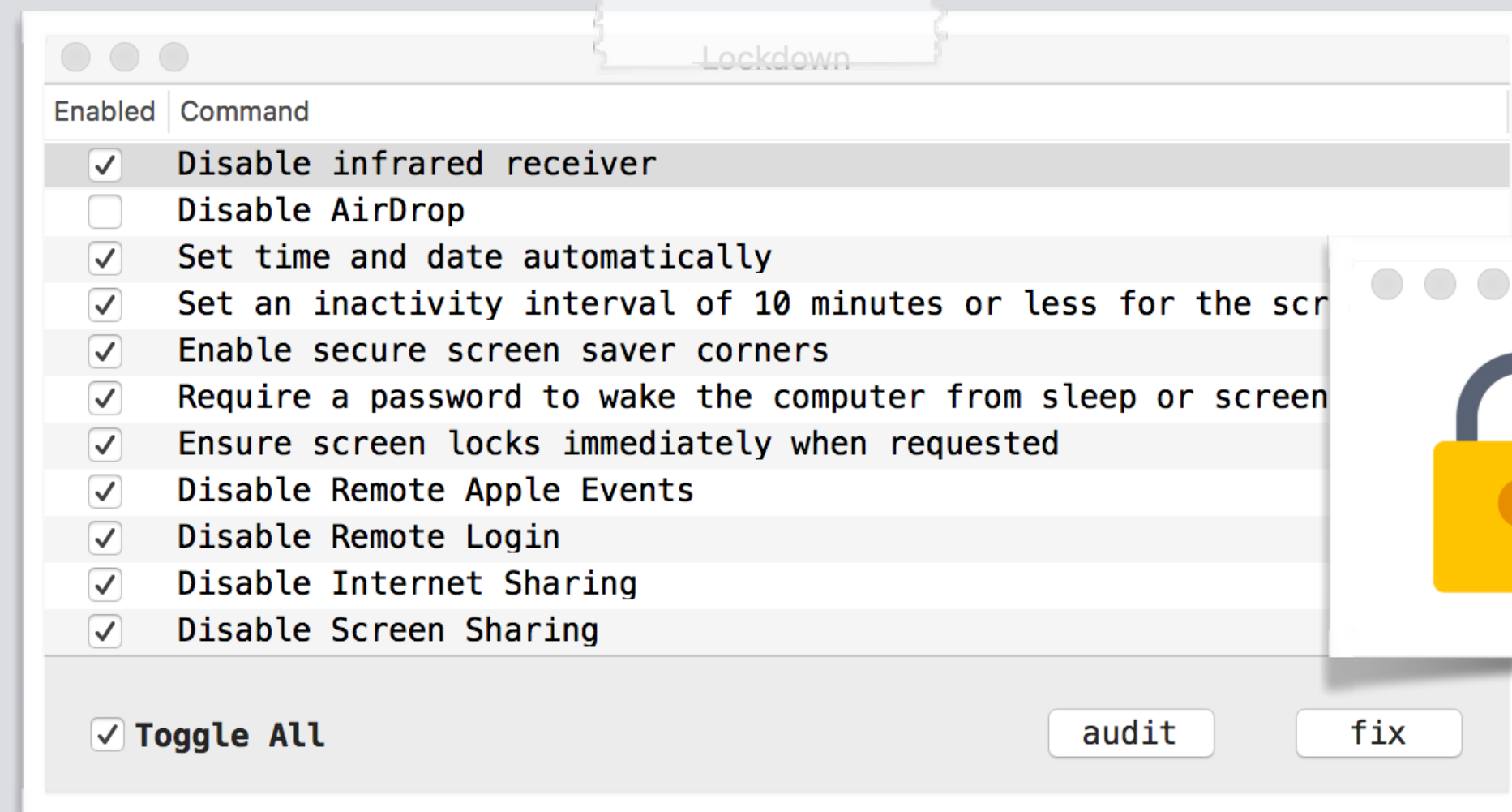
osxlockdown

S. Piper (@0xdabbad00)



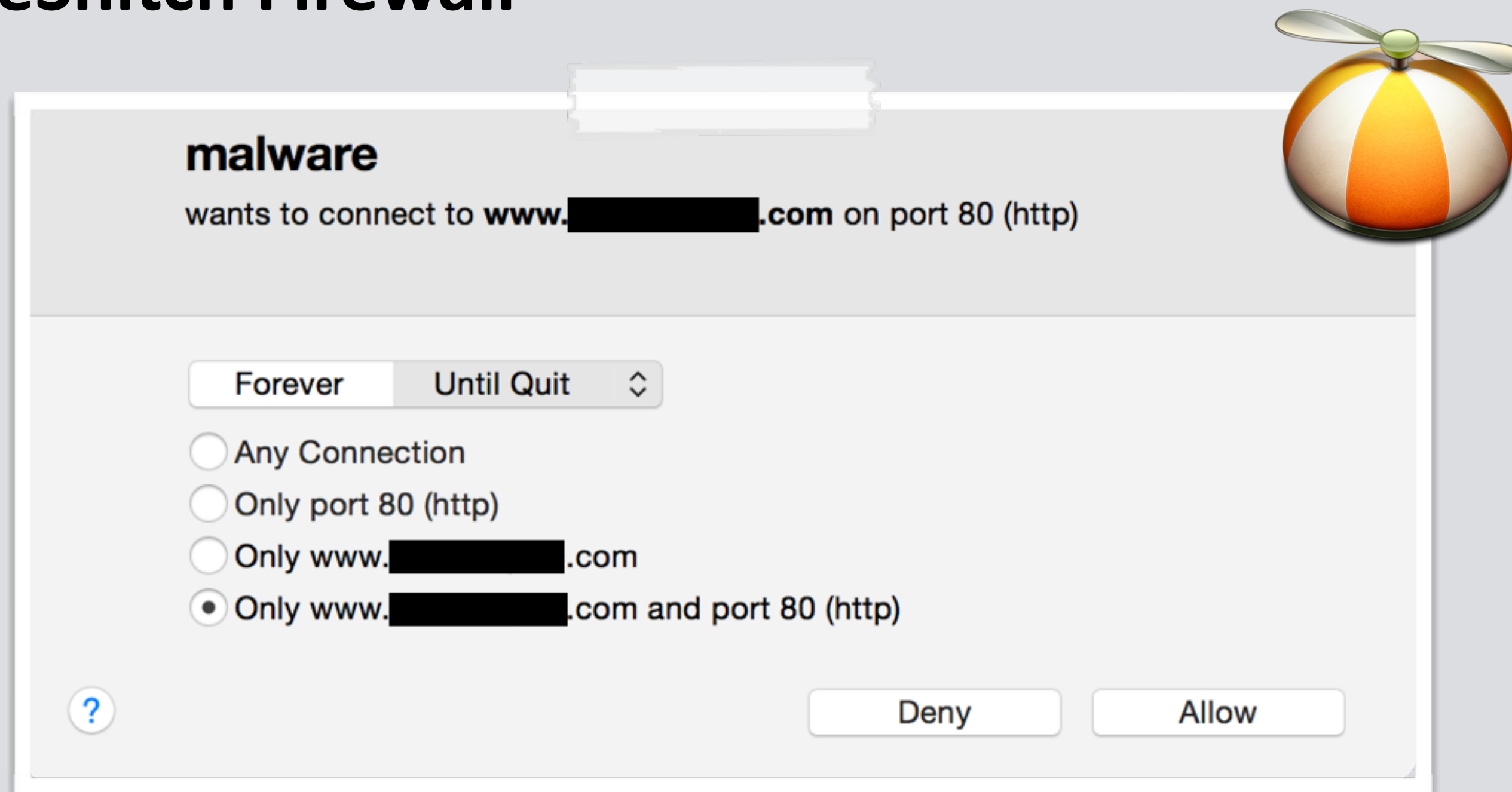
"built to audit & remediate, security configuration settings on OS X 10.11"

-S. Piper



OS X SECURITY TOOL


LittleSnitch Firewall




'snitching



trivial to bypass




yes, stay tuned!
security vulnerabilities?



“if [LittleSnitch] is found, the malware [OSX/DevilRobber.A] will skip installation and proceed to execute the clean software” -fSecure.com


MY PERSONAL SECURITY TOOLS

Objective-See, because "sharing is caring" :)



I should write some OS X security tools
to protect my Mac
....and share 'em freely :)

...as they try to sell things!



*"No one is going to provide you a quality service for nothing.
If you're not paying, you're the product." -fSecure*

SECURITY TOOLS

Objective-See; free OS X security tools

specimens to play with!



products

malware

blog

about

"providing visibility
to the core"



TaskExplorer



Hijack Scanner



KnockKnock



BlockBlock



KextViewr




Ostiararius





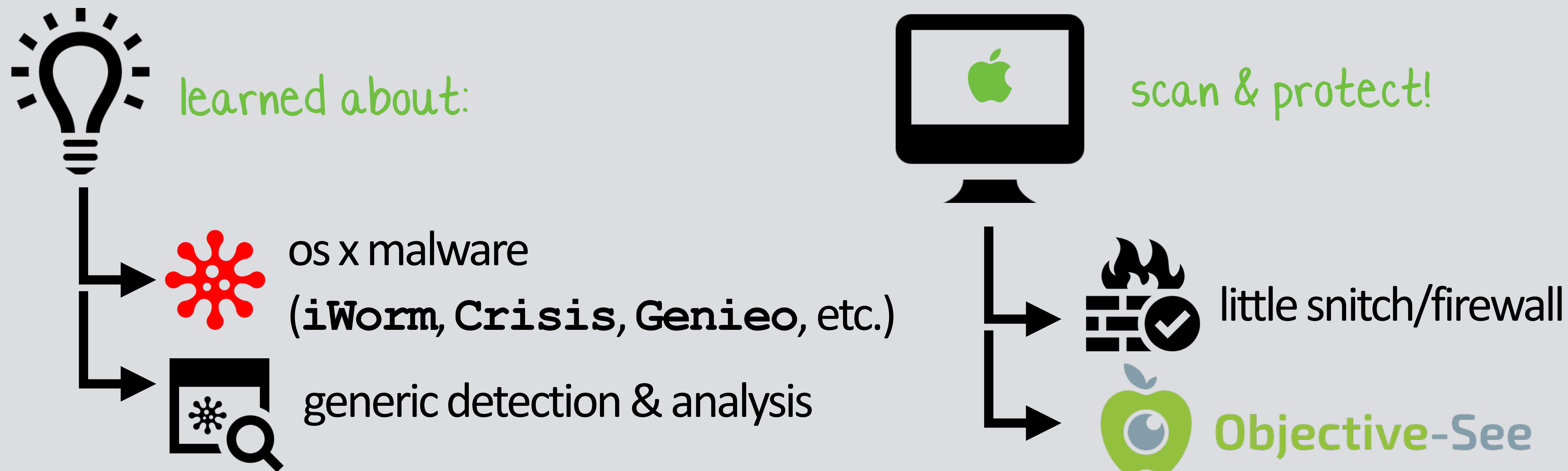
Lockdown

CONCLUSIONS

wrapping this all up...



CONCLUSIONS & APPLICATION



patrick@synack.com



@patrickwardle



credits



images

- iconmonstr.com
- <http://wirdou.com/2012/02/04/is-that-bad-doctor/>



resources

- thesafemac.com
- "Mac OS X & iOS Internals", Jonathan Levin
- <http://researchcenter.paloaltonetworks.com/2015/09/more-details-on-the-xcodeghost-malware-and-affected-ios-apps/>
- <http://baesystemsai.blogspot.ch/2015/06/new-mac-os-malware-exploits-mackeeper.html>
- http://kasperskycontenthub.com/wp-content/uploads/sites/43/vlpdfs/unveilingthemask_v1.0.pdf